

# Virginia Cover Crop College



Take Your Cover Cropping to the Next Level





Hosted in partnership with:









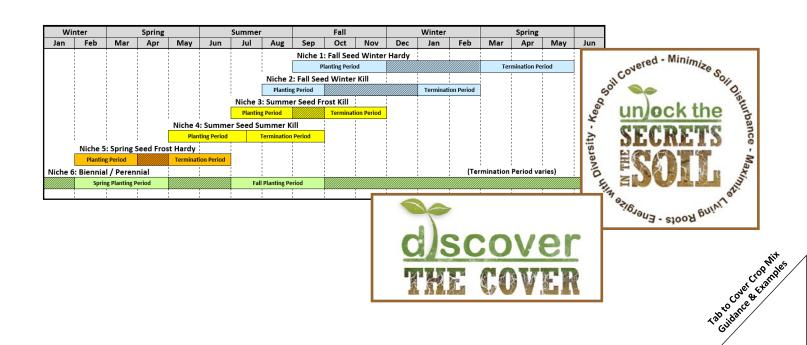
# VA Cover Crop College 101B: **Purposeful Cover Crop Planning**

Tappahannock Session, 02/13/19

# **Class Notes**

and selected excerpts from

VA NRCS Cover Crop Planning Manual, 2nd Edition (DRAFT)



### Virginia Cover Crop College 101B: Purposeful Cover Crop Planning

Tappahannock Session, 02/13/19

## AGENDA

Start	Topic and Speaker
9:30	<ul> <li>Personal Intros &amp; Goal-Setting</li> <li>Lightning round intros: Participants (15 secs) &amp; instructors (60 secs)</li> </ul>
9:45	Project & Class Intros & Objectives
10:00	<ul> <li>VA NRCS Cover Crop Planning Manual (CCPM), 2<sup>nd</sup> Ed.: What Is It? Why Use It?</li> <li>Key features &amp; comparison with other cover crop info sources</li> </ul>
10:20	<ul> <li>VA NRCS CCPM: Goals, Definitions, Guiding Principles</li> <li>More purposeful, innovative cover crops for every sector, style, size of ag</li> <li>Planning process diagram: 10 steps, 3 phases, 1 imperative</li> </ul>
10:45	BREAK
11:00	Integrating Cover Crop & Crop Rotation Planning: Concepts & Case Study
11:20	Intro to Cover Crop Purposes & Benefits – Weeds, Nematodes, and More
11:40	<ul> <li>Understanding Your Cover Cropping Options</li> <li>3 functional groups, 6 seasonal niches, 30+ species and their planting specs</li> </ul>
12:00	LUNCH
12:45	Making Sense of Mixes – Focus on "Fraction of Base Rate" (FBR) Method.
1:15	<ul> <li>Purposeful Cover Crop Planning – Video Analysis Case Study</li> <li>Group activity. Class watches 7 min video about farmer with sophisticated cover cropping system; we diagram her rotation &amp; discuss her seasonal niches, functional groups, species, and strategies.</li> </ul>
1:45	BREAK
2:00	<ul> <li>Purposeful Cover Crop Planning: Asking &amp; Answering Real World Cover Cropping Questions</li> <li>Group activity. Divide into 5 groups, select a participant's situation/question, diagram rotation, analyze it, plan cover crop solutions. Each group is led by one of five class instructors. Regroup and discuss results from various groups.</li> </ul>
3:00	<ul> <li>Wrap-up and Next Steps</li> <li>Group activity. Each group comes up with one recommendation for improving this 101 class and one recommendation on what to include in our next 202 class (10 min)</li> <li>Lighting round individual action plans: Everyone states one action they commit to take as follow up to today's class (15 secs each; 10 min total)</li> <li>Observations, conclusions, and next steps – Wade T. (10 min.)</li> </ul>
3:30	ADJOURN

# Rotation, diversity, multi-faceted defense needed to manage nematodes

April 2, 2018

With many agronomic challenges, the gist of any thoughtful response is usually rotation, rotation, rotation. Change up your management strategy every year, so that the pest or weed doesn't get habituated to whatever you're doing. When it comes to nematodes – unsegmented, microscopic round worms that live in the soil and can be plant and animal-parasitic – the answers are much the same. Although "rotation" can be a big part of the answer, there's a common belief that that is synonymous with "cover cropping."

Soybean cyst nematode (SCN) is a common pest in soybean fields, but also infects varieties of beans, peas, birdsfoot trefoil, chickweed, clover, lespedeza, vetch, and cowpeas. This nematode injects a compound into root structures, altering the root cell biology. The worms embed in the tissue and after a few weeks, they grow so large that they rupture out of the tissue they are feeding on. With high populations of SCN,

symptoms may become visible. Otherwise, above-ground symptoms may go undetected, or may manifest as a stunted, chlorotic appearance that can be mistaken for compaction, nutrient deficiencies, drought stress, herbicide injury, and other plant diseases. SCN is a



SCN females on infected roots. Photo by Iowa State, https://www.plantpath.iastate.edu/scn/sym

stealthy threat, and can feed off of roots for quite some time before anyone notices above-ground crop damage. Meanwhile, it can cause a yield loss of 30-40 percent with no visual symptoms (above-ground symptoms usually come well after root symptoms are widespread), and costs about \$1 billion in total losses annually. After infection of the plant's root, the first symptoms will be root stunting, discoloration, and fewer nitrogen-fixing root nodules. Females can be seen with the naked eye. In the field, the infected plants will often form a circular or oval area. The only way to make an accurate diagnosis is to observe the adult females and cysts on the roots. SCN populations can also be monitored in soil tests. Egg counts over 2000/half cup of soil are a cause for concern. If they keep increasing on a non-host, you know they have adapted.

SCN is not very mobile in soil, so the soil and nematodes have to be moved by machinery, vehicles, tools, wind, water, animals, or workers for the infestation to spread. SCN is very adaptable, however, building resistance and becoming more aggressive in a field over time if a variety of control strategies are not used. Infestation is usually cumulative over time if no action is taken, and even a year of using an SCN susceptible variety or good host crop in a problem field can set you back several years.

Root-knot nematode (RKN) is a cousin of SCN and a similar threat to agricultural and horticultural crops, with an even wider host range. RKN establishes feeding sites within plant roots, causing enlargement of root cells (the visible "knots" or swollen areas that form on the roots). Both SCN and RKN can be hosted by a range of weed species, such as henbit and deadnettle, which makes good rotation and weed management even more critical.

#### Do cover crops work? It depends

SCN is still one of the most yield-suppressing pathogens, in spite of rising cover crop use in recent years. Be careful when planning your IPM strategy. One of the best assets cover crops bring to the table is diversity, which in turn promotes below-ground diversity in soil fauna. Many cover crops can be a host to SCN – largely legume cover crops. When it comes to SCN and other harmful nematodes,

grass crops are often the least likely to be hosts, while almost all legumes host some populations of nematodes. The most basic rotation recommendation for SCN is to incorporate non-hosts like corn, wheat, and alfalfa, as well as SCN-resistant soybean varieties, into the rotation, but be sure to rotate these as well. The less chance the pest has for adaptation, the better.

The right cover crops can suppress nematodes directly and indirectly, using four main mechanisms (these apply to many pestsuppressing cover crops) –

- 1. Production of biofumigant/nematicidal compounds crops in the brassica family produce methyl-isothiocyanates as they decompose.
- 2. Trap crop Juveniles that hatch in a cover crop's roots are trapped and die.
- 3. Pest starver non-host
- 4. Induced hatching of juveniles The root exudates from cover crops that grow in the "off" season stimulate hatching of SCN juveniles in fall or spring. Hatching at these cooler times when there is no food source means they die of starvation.
- 5. Producing inhibitory allelochemicals either while living or decomposing.
- 6. Foster biological control Cover crops have a long-term effect of enhancing soil health, which increases nematode diversity, including predatory nematodes they prey on plant-parasitic nematodes.

The data on cover crop suppression of SCN is inconsistent, but we know that **many common cover crop species**, **especially cereals**, **are not good hosts**, **and may work for suppression**. **Cereal rye** has shown good potential for reducing populations. Rye planted earlier in the fall is more successful in reducing SCN populations, as it has more growing time to produce allelochemicals. **Annual ryegrass** is also a good option. The Illinois Soybean Association reports that no-tilling soybeans into wheat stubble can be effective. As far as summer annuals, **sorghum-sudan** has shown to be a non-host across various nematodes, as have many species of **brassica**.

It can be difficult to interpret studies and gauge effectiveness of various cover crop species, because cooler temperatures mean that SCN isn't very active in the typical winter annual cover crop growing window to begin with. Greenhouse studies on SCN are likewise hard to translate to the field, because the hot temperatures activate the pathogen at a time when it may not normally be active.

Complicating matters further, there are regional differences in the host range, so SCN might be able to feed and reproduce on a host in one region but not another. This leads to mixed information about what is a good host, but legumes are certainly a common theme for good hosts. Almost all legumes are considered hosts somewhere in the US, and the pea and vetch families tend to be universally better hosts. For example, Ohio State University lists alsike clover, Birdsfoot trefoil, green beans, dry beans, common and hairy vetch, cowpeas, crimson clover, lespedeza, peas, white and yellow lupine, and sweetclover as good hosts. The list from other states will vary, and even different varieties of the same species will have varying susceptibility levels.

This brings us back to the main point – the key to managing SCN and most agronomic challenges is diversity and rotation, not a cover crop cure-all. Rotate not only your main crop, but also your cover crop. Most cover crops will also provide food for beneficial nematodes. Suppressive crops can reduce populations enough that you can grow host crops reasonably well.

In addition to cover crops, other control approaches can be used, including resistant varieties and chemical controls, such as a seed treatment nematicide. Fallow is also somewhat effective, since it provides no host, but leaves all the risks associated with bare soil, such as erosion and loss of vital biodiversity in soil life that also relies on living roots for food and shelter.

#### Lawrence, Chris - NRCS, Richmond, VA

#### Subject:

FW: followup on nematode discussion from April 12

From: Mehl, Hillary <hlmehl@vt.edu>
Sent: Friday, February 8, 2019 9:28 AM
To: Lawrence, Chris - NRCS, Richmond, VA <Chris.Lawrence@va.usda.gov>
Subject: Re: followup on nematode discussion from April 12

Chris,

I am actually giving a webinar today on cover crops and nematode management. While putting this together I did a thorough search of the scientific literature on the topic, and there is very little data to support any of the claims that are being made. However, several of my colleagues in the Midwest have started doing research on cover crops and their impacts on nematodes, and I am hoping to start similar research in the next year or two.

We have been looking at the ability of RKN and SCN to reproduce on different cover crop species in the greenhouse, but we do not have the data yet. The reality of the situation is that claims have been made about the ability to manage nematodes with cover crops without any data to support those claims. Cover crops can be a valuable tool as part of an integrated, long-term approach to nematode management, but growers need to know it will not be a quick fix to their nematode problems and the effectiveness will be very field-specific.

The article from King's Agriseed supports my thoughts on the subject.

In terms of summer rotation or cover crops to reduce nematode problems, sorghum and sudangrass are both considered non-hosts for SCN and RKN, and there is some information in the literature that suggests they may produce nematode suppressive compounds in the soil. However, this can to some extent be cultivar-specific, and some sorghum hybrids do support reproduction of RKN. Corn can also be a relatively good rotation crop. It is a non-host for SCN, and a moderately poor host for RKN relative to other crops. In general, grass/monocot crops are the best rotation/cover crops for fields with nematode problems.

I hope this helps, and let me know if you have any additional questions. I will keep you updated as we generate data on cover crops and nematodes, and I will likely ask you for funding at some point ③

Thanks,

Hillary

Hillary L. Mehl, Ph.D. Assistant Professor of Plant Pathology Virginia Tech Tidewater AREC 6321 Holland Road Suffolk, VA 23437 Telephone: (757) 807-6542 Cell: (530) 906-0807 email: hlmehl@vt.edu UNIVERSITY OF MARYLAND

### DEEP SOIL NITROGEN CAPTURE AND RECYCLING BY EARLY-PLANTED, DEEP-ROOTED COVER CROPS



View/Open Hirsh\_umd\_0117E\_19262.pdf (4.037Mb) No. of downloads: 40

#### Date 2018

Author Hirsh, Sarah Marie

Advisor Weil, Ray R

DRUM DOI https://doi.org/10.13016/M20R9M745

Metadata Show full item record

The overall purpose of this study was to improve the efficiency of nitrogen (N) cycling in Mid-Atlantic cropping systems through the use of cover crops. Our focus was on describing soil inorganic N pools (0-210 cm deep) and investigating the potential for cover crops to scavenge and recycle deep soil N. Few agronomic studies consider soil properties and processes deeper than the upper 20 to 30 cm, as the majority of roots, amendments, and practices such as fertilizer application or tillage occur on the soil surface or in the topsoil. We 1) assessed amounts of deep soil N on 29 farms in the Mid-Atlantic region, 2) used 15N tracer to investigate the capacity of various cover crops with early- or late-planting dates to capture and recycle deep soil N, and 3) investigated early-planted cover crop systems on 19 farm trials to assess their performance on farms with various soils with diverse management practices. We found that on average 253 kg N ha-1 of inorganic N remained in the soil following summer crops, 55% from 90-210 cm deep. Soil following soybean had the same amount or more of inorganic N than soil following corn throughout the soil profile. Using 15N isotopic tracer, we determined that radish, rye, and radish/rye mixes with and without crimson clover all could capture N from deep soil (60+ cm), but in order for cover crops to capture agronomically meaningful amounts of nitrate-nitrogen (NO3-N) from deep soil, they had to be planted by early-September. Cover crop trials on 19 farms indicated that, while variable siteby-site, early-planted cover crops tended to accumulate substantial N in the fall and reduce residual soil NO3-N levels substantially in the fall and spring. Cover crops also impacted subsequent corn growth and yield, with winter cereal tending to cause lower yields or increased corn N fertilizer needs compared to a no cover crop control, and forage radish sometimes leading to higher yields compared to the control. Overall, cover crops are effective at scavenging deep soil N in the fall, before winter leaching occurs, and under certain conditions, can release N for subsequent crops.

#### URI

http://hdl.handle.net/1903/21318

Collections Environmental Science & Technology Theses and Dissertations UMD Theses and Dissertations

DRUM is brought to you by the University of Maryland Libraries University of Maryland, College Park, MD 20742-7011 (301)314-1328. Please send us your comments. Web Accessibility

#### Figure 1.2: Planning Manual Goals & Definitions

#### Three Key Goals:

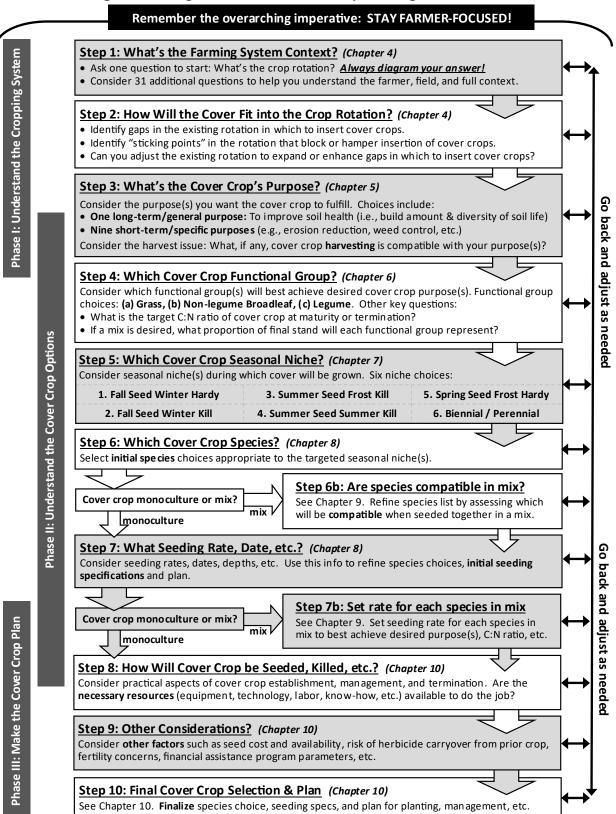
- 5. More purposeful cover crop planning
- 6. More innovative cover cropping
- 7. A useful resource for all Virginia cover cropping, from basic to advanced

#### Three Key Definitions:

- 1. Cover crop:
  - A crop grown primarily, but not exclusively, to benefit the soil, environment, or other crops.
  - Not limited to program or payment parameters.
- 2. Purposeful cover cropping:
  - Managing cover crops with mindset typically reserved for harvested "money crops."
  - One or more clear objectives in mind.
  - Attention to detail from seed selection and planting through termination
  - Integration of cover and crop rotation planning
- 3. Innovative cover cropping:
  - Can mean different things on different farms.
  - Something meaningfully different from the grower's typical species, management, etc.
  - In many cases, anything beyond typical fallseeded, winter-hardy, small grain monoculture.
  - Looking for purposeful innovation, not wishful experimentation

#### Figure 1.1: Planning Manual Guiding Principles

- 1. There's a cover for every farmer and purpose:
  - Cover crops fit somewhere on every farm.
  - The fit might be a traditional option that can be grown on many acres.
  - The fit might be an unusual option that only makes sense to grow on a very small area.
- 2. The same cover crop planning concepts can apply to every sector, scale, style of agriculture.
- 3. Purposeful cover crop planning is worth investing time and effort.
- 4. No book on cover crops can teach you as much as growing them in the field.



#### Figure 3.1: Diagram of VA NRCS Cover Crop Planning & Selection Process

#### Figure 4.1: 32 Questions to Help You Understand the Farmer, Field, and Full Cropping System Context

-		-					-				-		
Single Most Useful Question to Start													
1. What's the crop rotation? (	diagran	n answei	using j	format lil	(e this $\downarrow$ )								
			Spring			ummer		_	Fall			Winter	
	Year 1	Mar →	Apr	May	Jun Corn Gra	Jul   ain	Aug	Sep	Oct	Nov	Dec	Jan	Feb
Overall Farming Operation	Year 2					Soyb	eans						→
Overall Farming Operation													
2. What are the farm's key <b>crop</b>	os and	enterpi	ises?										
3. What is the farmer's product	ion <b>sty</b>	le or pl	nilosop	<b>bhy?</b> (i.e	., conven	tiona	l, certif	ied org	anic, e	tc.)			
4. What is the farmer's approace	ch to <b>ti</b>	llage?											
5. What equipment is available	for ma	inaging	cover	crops? (	i.e., plant	ting, t	ermina	ting, m	anagin	ng residu	ues, etc	.?)	
6. Are there other aspects of th	e prod	uction	system	i, such a	s use of <b>n</b>	nanui	res or i	rrigatio	n, that	t should	be con	sidered	!?
7. What opportunities does the	farme	r see fo	r <b>impr</b>	<b>oving</b> th	ie crop ro	otatio	n or pr	oductio	on syste	em?			
8. What is the farmer's <b>attitude</b>	about	t investi	ng in c	cover cro	ops that n	night	not res	ult in i	mmedi	ate yiel	d increa	ises?	
9. Can the farmer <b>afford</b> to inve	est in c	over cro	ops tha	at might	not resul	lt in ir	nmedia	ate yiel	d incre	ases?			
Climate, Soils, and Natural Re	source	<u>es</u>											
10. Is there anything special abo	D. Is there anything special about local climate or micro-climate that could influence cover crop selection or success?												
	<ol> <li>What are the inherent (permanent) characteristics of soils on the farm or target field(s)? Factors to consider: slope, soil type, drainage class, yield potential, etc.</li> </ol>												
12 What is the long-term mana	gemen	t histor	v of so	<b>hils</b> on th	ne farm o	r targ	et field	(s)? W	hat is t	the resu	Iting co	nditior	of

- 12. What is the **long-term management history of soils** on the farm or target field(s)? What is the resulting condition of those soils? Factors to consider: soil organic matter, tilth, fertility/nutrient availability, pest populations, etc.
- 13. What opportunities does the farmer see for **improving** soils on the farm or target field(s)?
- 14. Are there specific natural resource concerns on the farm or target field(s) that cover crops might help address?

#### **Cover Crop Experience & Expectations**

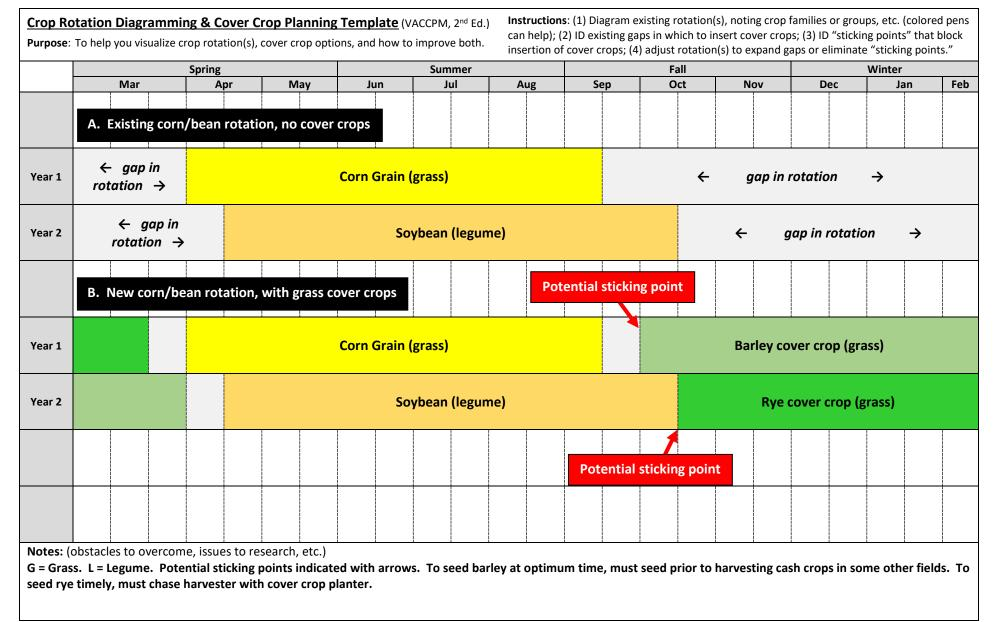
- 15. What is the farmer's prior experience with cover crops? (i.e., what has done well on the farm before? what hasn't?)
- 16. What are the farmer's expectations or goals with respect to future use of cover crops?
- 17. Are there cover crop purposes, seasonal niches, or species the farmer specifically wants to try or wants to avoid?
- 18. What is the farmer's approximate **budget** for cover crops?

#### Crop Grown Before the Cover Crop

- 19. What crop will be grown immediately before the cover crop?
- 20. When will that prior crop be harvested? (i.e., when will the field be available for cover crop planting?)
- 21. What will be the condition of the field, amount of residue present, etc. after that prior crop is harvested?
- 22. Could soil fertility or herbicides from the prior crop carry over and positively or negatively impact the cover?
- 23. Should any other factors about the prior crop be considered when planning the cover crop?

#### Crop To Be Planted After the Cover Crop

- 24. What crop will be planted immediately after the planned cover crop?
- 25. When is the ideal time for planting the next crop? (i.e., when must the cover crop be terminated?)
- 26. How will the next crop be planted? (i.e., will cover crop residues be left standing, tilled into the soil, etc.?)
- 27. Could too much cover crop residue be a concern for planting the next crop?
- 28. Could N immobilization (i.e., too much high-C:N-ratio residue) be a concern for the next crop?
- 29. Could too much water uptake by the cover crop just before termination be a concern for the next crop?
- 30. Could the next crop benefit from large amounts of lasting cover crop residues to suppress weeds, retain water?
- 31. Could the next crop benefit from the cover crop fixing a large amount of N and releasing it for the next crop?
- 32. Are there **other factors** about the next crop that should be considered when planning the cover?



#### Figure 4.2: Example of crop rotation and cover crop diagramming (using template from Appendix 1)

#### Figure 4.3: Taking Cover Crops to the Next Level with Crop Rotation Principles – A Case Study Example

٨		Spring			Summer			Fall		Winter		
Α	Mar	Apr	May	Jun	Jul	Aug	Sep	Oct	Nov	Dec	Jan	Feb
Year 1	$\rightarrow$			Corn	Grain							
Year 2			Soybeans									$\rightarrow$
	am Bigansi	n the rotati	on are filled	with simple			small grains	terminater	two weeks	abead of n	evt planting	<u> </u>
In Diagra	am B, gaps i	n the rotati Spring	on are filled	with simple			small grains	terminated	d two weeks	ahead of n	ext planting. Winter	
	am B, gaps i Mar		on are filled May	with simple Jun	est cover cro		small grains Sep		d two weeks	ahead of n Dec	1 0	Feb
In Diagra		Spring			est cover cro Summer Jul	op choices:		Fall	Nov		Winter Jan	

Diagram A below shows grower's two-year grain rotation in the VA Coastal Plain region (average first freeze Nov. 1) with no cover crops.

Grower wants to try a radish / triticale / clover cover ahead of corn. This would diversify functional groups and provide more bio-drilling, N fixation, and faster N cycling ahead of corn. However, there is not enough time between soybean harvest and corn planting to grow the new cover crop (this problem is illustrated in Diagram C by red bars showing "sticking points" between cash and cover crops).

C		Spring			Summer		Fall		Winter		
C	Mar	Apr	May	Nay Jun Jul Aug Sep Oct		Nov	Dec	Jan	Feb		
Year 1	$\rightarrow$			Со	rn Grain			Bar	ley Cover Cı	ор	
Year 2				Soyb	eans	Radish			Triticale / C	rimson Clo	ver $\rightarrow$

Diagram D shows how "stacking" corn behind corn plus shifting to earlier planting of first-year corn and later planting of second-year corn can open a wider gap for cover crops ahead of half the corn acres in the system. There are pros and cons to this strategy, but it achieves the grower's objective of trying the new early-fall cover crop ahead of corn with no major change to the farm's existing cash crop lineup.

D		Spring	Summer			Fall			Winter			
U	Mar	Apr	May	Jun	Jul	Aug	Sep	Oct	Nov	Dec	Jan	Feb
Year 1	$\rightarrow$			Corn Grain			Fora	ge Radish /	Triticale /	Crimson Clo	ver Cover C	rop
Year 2					Corn Grain		Barley Cover Crop					
Year 3					Soyb	eans				<b>Rye Cover</b>	Crop	
Year 4					Soyb	eans				<b>Rye Cover</b>	Crop	$\rightarrow$

Grower wants to further diversify by trying summer covers and by enhancing soil building, bio-drilling, and N fixation ahead of <u>all</u> corn crops. Diagram E shows one option: wheat for grain replaces soybeans in fourth year of rotation. Now four money crops are still grown every four years, but a major new opening is created for cover crops ahead of first-year corn. If this seems too ambitious, remember it can be tried on a single field to start! This illustrates how putting just one new cash crop into a highly simplified rotation can offer many potential benefits.

E		Spring	Summer				Fall		Winter			
E	Mar	Apr	May	Jun	Jul	Aug	Sep	Oct	Nov	Dec	Jan	Feb
Year 1	$\rightarrow$			Corn Grain				Forage Rac	lish & Crims	on Clover (	Cover Crop	
Year 2					Corn Grain		Barley Cover Crop					
Year 3					Soybea	ns				Wheat for (	Grain	
Year 4		Wheat for	Grain Summer Cover Crop N				K 🔤	Forage	e Radish, Sp	ring Oat, Pe	ea Mix	$\rightarrow$

Diagram F shows how further diversifying with grazing can produce income from covers while retaining or even enhancing their soil- and yieldboosting potential. Well-managed strip grazing in August and September of Year 4 could enhance availability of nutrients contained in the summer cover crop biomass. This would enhance uptake of those nutrients by the fall cover, which will in turn be terminated early enough in the spring so that many of those same nutrients will be available to the subsequent corn. For many growers, putting cattle on cropland like this would involve many challenges, starting with adding fences and waterers to the field. Remember that this strategy, like all others above, can potentially be tried on a small acreage to start. It doesn't fit everywhere, but it can fit somewhere in VA. More importantly, remember our goal here: to inspire you to do your own creative thinking that best fits your situation. This is just one example!

-		Spring		Summer				Fall		Winter		
F	Mar	Apr	May	Jun	Jul	Aug	Sep	Oct	Nov	Dec	Jan	Feb
Year 1	$\rightarrow$			Corn grain				Forage R	adish / Hair	y Vetch Cov	ver Crop	
Year 2					<b>Corn Grain</b>			Rye Cover Crop - GRAZED				
Year 3					Soybea	ns				Wheat for (	Grain	
Year 4		Wheat for	grain Summer Cover Mix - (				RAZED	Rap	eseed / Ba	rley / Pea C	over Crop	$\rightarrow$

Note how some gaps (white spaces) between crops in Diagram A are filled by the time we reach Diagram E. This illustrates how a more purposeful cover cropping mindset often involves maximizing sunlight capture to grow as much organic matter as possible – for the soil, for harvest, or both. This demands more management from the grower, including new strategies such as "planting green" (termination of the living cover just before, or even after, the next crop is seeded into it). Note, however, that none of the above diagrams assume over-seeding of cover crops – i.e., broadcasting cover crop seed over the top of cash crops standing in the field. Over-seeding can work well, but we don't recommend it in this manual because it is not as reliable as traditional methods that insert seed into soil (see Chapter 8 for details).

#### Figure 5.1: Top 10 Cover Crop Purposes/Benefits



#### Figure 5.2: A Combination of Soil Health Principles "Checks All The Boxes"

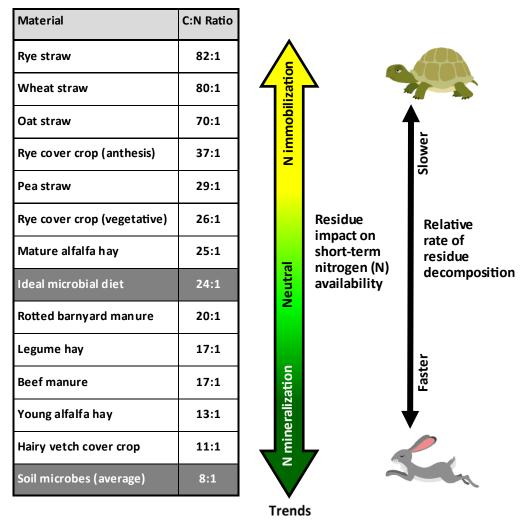
				Two Soil-bui	Iding Strategies				
Fou	r Soil	Tra	ditional Appro	bach	Soil Health	n Approach			
	Principles	Build total	soil organic m	atter (SOM)	Build quantity & diversity of soil life				
		Eliminate erosion	Minimize tillage	Maximize OM return	More & more diverse habitat for soil life	More & more diverse food for soil life			
Keep soil cov	Keep soil covered		x	х	X	x			
	from tillage	х	Х		Х				
Minimize soil disturbance	from compaction		x		X				
	from toxic materials				X				
Maximize living	yield or quantity	x	X	X	x	X			
roots	duration or continuity	x	x	x	х	X			
Energize with	of crops		X	х	х	X			
diversity of animals			x	x		X			

			Cover Crop Func	tional Groups		
Characteristics	S	<b>C</b> 112.22	Non-Legum	e Broadleaf		
		Grass	Brassica	Forb	Legume	
Number of choi	ces in manual	12	4	3	12	
Perennial option	ns?	Yes	No	No	Yes	
Examples of spe	cies	rye, spring oat, sorghum-sudangrass, tall fescue	forage radish, rapeseed, mustard forage turnip	phacelia, sunflower, buckwheat	crimson clover, hairy vetch, cowpea, alfalfa	
Biomass produc	tion potential <sup>‡</sup>	High to Very High	High	Moderate to High	Moderate to High	
Growth rate and	d competitiveness <sup>‡</sup>	High to Very High	High to Very High	Moderate to High	Moderate	
Needs ample so	il N?	Yes	Yes	Yes	No	
	g atmospheric N? <sup>‡</sup> th proper rhizobia)	No	No	No	Yes	
N-scavenging po	otential <sup>‡</sup>	High to Very High	High to Very High	Low to Moderate	Low to Moderate	
Vegetative	Speed of decomposition	Fast to moderate	Fast	Fast	Very fast	
stage residues	C:N ratio	Mid to low	Low	Mid to low	Low	
Reproductive	Speed of decomposition	Slow	Moderate	Moderate	Fast	
stage residues	C:N ratio	High	Moderate	Moderate	Low	
Root characteristics		Mostly fibrous, net- like, deep; some larger diameter	Mostly large diameter, very deep	Fibrous, net-like, good for topsoil conditioning	Variable (some fibrous, some deep, etc.)	
Top bio-drilling options		sorghum-sudangrass	forage radish, rapeseed	-	alfalfa, yellow sweetclover	
Potential for sho	owy flowers	Low	High	Very High	High	

#### Figure 6.1: Comparison Chart of Functional Group Characteristics<sup>†</sup>

<sup>†</sup>These ratings are generalizations offered as a starting point for understanding cover crop functional groups. Within each group, individual species may vary significantly from the overall group rating. Read text of this chapter and species descriptions later in manual for details. ‡Assuming optimum conditions for the species in question.

#### Figure 6.2: Carbon to Nitrogen (C:N) Ratio of Various Residues and N-availability and Residue Decomposition



Wi	nter		Spring			Summe	r		Fall			Winter			Spring		
Jan	Feb	Mar	Apr	May	Jun	Jul	Aug	Sep	Oct	Nov	Dec	Jan	Feb	Mar	Apr	May	Jun
								Niche	1: Fall S	eed Wint	er Hardy						
								I	Planting Per	iod				Ter	mination Pe	riod	
							Niche 2:	Fall See	d Winte	Kill							
							Planting P	Period				Terminat	ion Period				
						Niche 3	: Summer	Seed Fr	ost Kill								
						Planti	ng Period		Terminat	ion Period							
				Niche 4	: Summe	r Seed Su	ımmer Kill										
				Plan	ting Period		Cermination Pe	eriod									
	Niche 5	: Spring S	eed Fros	t Hardy													
	Planting	g Period		Terminati	ion Period												
Niche 6	5: Biennia	l / Peren	nial										(Ter	mination	Period va	ries)	
	Sprin	g Planting P	eriod			Fall	Planting Perio	bd									

#### Figure 7.1: Virginia Cover Crop Seasonal Niche Diagram and Matrix of Recommended Species

Second			Functional G	roup & Species	5	
Seasonal Niche Name	Seasonal Niche Description	Grass	Broadleaf Nor	-legume	Legume	
Niche Name		Grass	Brassica	Forb	Leguine	
1. Fall Seed Winter Hardy	Winter-hardy cool-season annual planted in fall and terminated in spring.	annual ryegrass; winter oat; barley; wheat; triticale; rye	rapeseed; forage turnip		red clover; crimson clover; winter pea; woollypod vetch; hairy vetch	
2. Fall Seed Winter Kill	Fast-growing, frost-hardy annual seeded in early fall, with planned termination by winterkill (at 12 to 20° F.)	spring oat	forage radish; mustard	phacelia	spring pea	
3. Summer Seed Frost Kill	Warm-season annual planted in mid- to late summer, with planned termination by freeze-kill (at 28 to 32° F.)	sorghum- sudangrass;		buckwheat; black oil	forage soybean;	
4. Summer Seed Summer Kill	Warm-season annual seeded early to mid-summer and terminated in time to plant back before winter.	pearl millet; foxtail millet		sunflower	cowpea; sunnhemp	
5. Spring Seed Frost Hardy	Fast-growing, frost-hardy cool-season annual planted in late winter or early spring.	spring oat; winter or spring small grain, annual ryegrass	rapeseed; forage turnip; forage radish; mustard	phacelia	spring pea; winter pea; woollypod vetch; hairy vetch	
6. Biennial / Perennial	Biennial or perennial grown for at least one summer (typically 18 months or more)	tall fescue; orchardgrass			alfalfa; red clover; white clover; yellow sweetclover	

Rating	Suggested Interpretation
Very low:	Reliably winter-hardy throughout Virginia; typically survives temperatures below 0° F.
Low:	Reliably winterhardy in most of Virginia; winterkills in coldest regions of state in some years; may survive temperatures as low as 0° F.; variety selection may influence hardiness.
Mid:	Variable winter-hardiness across Virginia; likely to winterkill in colder regions, survive in warmer regions; may survive temperatures between 15° and 20° F.; variety selection may significantly influence hardiness and makes winterhardiness difficult to predict.
High:	Reliably winterkills in most of Virginia; overwinters in warmest regions of state in some years; not likely to survive temperatures between 15° and 20° F., variety selection may influence hardiness.
Very high:	Reliably winterkills throughout Virginia; typically does not survive temperatures below 28° F.

#### Figure 8.1: Interpretation of Winterkill Probability Ratings from Establishment Specifications for Fall-Seeded Cover Crops

	Figure 8.	2: List of Recommended Fall-seeded Cover Crop Species (Seasonal Niches 1 & 2)
	Species	<b>Key Characteristics</b> (gray shading indicates Niche 2 – expected to winterkill)
	Spring Oat (SO) Avena sativa	Compare to winter oat. Goal for SO seeded in fall is winterkill: select varieties accordingly, plant early for lush growth. Oat is least hardy small grain (SG), but may not winterkill in SE VA. Grows fast in mild fall conditions. Lower C:N, shorter-lived residue vs. typical SG. Needs good fertility. Good weed suppressor, moderate N scavenger, high forage quality. No vernalization required to head out – might do so in fall. Top nurse crop (use low rate) for fall legumes. Mix with radish, peas. See also Niche 5.
	Annual Ryegrass (AR) Lolium multiflorum aka Italian Ryegrass	Popular cover in Corn Belt, much less in VA. AR is key weed in small grain (SG). Do not allow to set seed. Can be hard to kill with herbicides. Dense fibrous root system, top soil conditioner, good weed fighter and N scavenger, top-quality forage. Establishes well in tough conditions, but needs fertility for high biomass. Tolerates wet feet better than SG. Not good in heat or drought. Winter-hardiness can vary – select cultivar accordingly. Shorter than SG, lower C:N, mixes well with crimson clover. See also Niche 5.
	<b>Winter Oat</b> (WO) Avena sativa	Compare to spring oat above. Goal for WO is overwintering: select varieties accordingly. WO rarely grown in VA. Unlikely to overwinter in western VA; best fit is Coastal Plain. Vernalization (overwintering) triggers heading. Planted early in fall, but last SG to mature in spring. Good weed suppressor, ok N scavenger, high forage quality. Good rotation for other SG – not host for take-all disease. Good nurse crop. Compared to other SG: lowest biomass, slightly lower C:N, lower tolerance for dry / wet extremes.
Grasses	<b>Barley (BA)</b> Hordeum vulgare	Widely used in VA. More winter-hardy than oat, less than wheat/rye. Planted earlier in fall, matures earlier in spring than wheat. Best small grain (SG) for drought, heat, salty or alkaline soils. Quick growth and high biomass if fertility good. Good weed suppressor, N scavenger, forage. Retains feed quality after heading. Not for wet or acid soils. Good nurse for legumes. Timing, height match crimson clover, rapeseed. Not good for SG cash crop rotations (host for same diseases and pests).
	<b>Wheat (WH)</b> Triticum aestivum	Widely used in VA. Compared to barley: Planted later in fall, matures later in spring, tolerates wetness better (but not flooding), higher spring biomass potential (but requires high fertility). Very good N scavenger. Top quality forage. After well-timed grazings can still produce spring biomass or grain. Fine nurse crop for legumes. Mixes well with winter peas, hairy vetch. Shorter, slower to head means residue easier to manage than rye. Not for SG cash crop rotations (host for same diseases and pests).
	<b>Triticale (TR)</b> Triticum secale	A cross between rye and wheat, with characteristics intermediate between the two. High biomass yield potential is similar to wheat and rye. Matures later than rye, a little later than wheat. Plant height at heading shorter than rye. Therefore, spring residue is easier to manage than rye and (assuming same kill date) C:N ratio will be slightly lower than rye. Triticale feed quality generally better than rye, but not as good as wheat (i.e., chop triticale for silage at boot stage).
	<b>Rye (RY)</b> Secale cereale aka Cereal Rye	Top winter cover for many purposes, most winter-hardy, best on poor/acid soils. Top SG for biomass, N scavenging, weed control, tolerance of wet soil. Can plant later than any SG, but goes to head early in spring – only barley is earlier. RY alleleopathy inhibits weeds, but maybe also next crop if small-seeded. Height, biomass, high C:N at maturity can be overwhelming. Top choice for rolling. Potential weed if sets seed, especially in SG cash crops. Good forage, but low quality after heading. Mix with vetch, pea.
cas	Forage Radish (FR) Raphanus sativus aka Daikon or Daichon Radish	Top Niche 2 (winterkill) option. May overwinter in SE VA. Early planting + light seeding rate = large lush plants, better winterkill. Late planting + heavy seed rate = smaller plants, more winter-hardy. With good fertility, fastest-growing fall cover option. Top biomass, subsoiler, N-scavenger, forage. Winterkilled residues disappear and N releases fast. Top weed suppressor. Good in mixes, but caution not to out- compete companions. Different growth pattern if spring seed, see Niche 5. Substitute oilseed radish.
Brassicas	Mustard (MU) White/Yellow: Sinapis alba Brown/Indian: Brassica juncea Black: B. nigra (L.)	Similar to other brassicas (see above, below), but best use in VA is probably pest suppression, adding diversity to mixes. Most bio-toxic compounds, best brassica for bio-fumigation (requires soil incorporation, etc.). With fertility, potential for fast fall growth, high biomass, good N scavenging. Not known for subsoiling, some varieties may not have taproot. Winter-hardiness, day-length response, other characteristics may vary by cultivar. Research & match varieties to your need. See also Niche 5.
		continued next page

continued next page

	Figure 8.2 co	ntinued: List of Recommended Fall-Seeded Cover Crop Species (Seasonal Niches 1 & 2)
	Species	<b>Key Characteristics</b> (gray shading indicates Niche 2 – expected to winterkill)
S	Forage Turnip (FT) Brassica rapa var. rapa	Similar to radish (above) or rapeseed (below), but much less taproot – instead makes bulb on surface. Good forage, probably fits best if cover is to be grazed. With fertility, potential for fast fall growth, high biomass, good N scavenging. Cultivars can vary in bulb-vsleaf ratio, winter-hardiness, day-length response. Do your research, find varieties to meet your needs. Big bulbs can be slow to break down, can interfere with subsequent operations like planting. See also Niche 5.
Brassicas / Forbs	Phacelia (PH) Phacelia tanacetifolia aka Lacy Phacelia	Unique forb with fernlike biomass. Fibrous shallow roots tops for soil aggregation. Well known cover in Europe. New to VA, info limited, seed costly. Fast growth in mild fall temperatures, moderate biomass, residue not long-lasting. Winterkill expected in most of VA; may overwinter in SE VA; manage for lush growth to increase winterkill potential. Appears to have daylength response: in fall vegetative growth only; in spring goes to flower. Showy blue blooms tops for pollinators. See also Niche 5.
8	Rapeseed (RS) Brassica rapa aka Canola; Rape	Top brassica for Niche 1. Winter-hardy cousin to forage radish (see above). Reliably winter-hardy if seeded on time except at very highest elevations in VA. With fertility, gives biomass, forage, deep branched taproot, N scavenging, weed suppression. Spring flowers attract pollinators. Low cost to seed. Range of choices (canola for seed, hybrids for grazing, etc.), characteristics may differ. Good in mixes, but caution due to competitiveness. Caution: Hard to kill in late spring with herbicides. See also Niche 5.
	Canadian Spring Pea (SP) Pisum sativum subsp. Arvense aka Yellow Field Pea	Compare with winter pea below. Goal for fall-seeded spring pea is winterkill; rarely used this way in VA. Plant early for lush growth! May not reliably winterkill in Coastal Plain. Select fastest-growing spring types. Some contradictory info in literature about winterkill potential of peas. If fails to winterkill, easy to kill with other methods. Expect lower biomass & total N fixation compared to overwintered peas. Mixes well with spring oat, forage radish. Inoculate! Cross inoculates with vetch. See also Niche 5.
	<b>Red Clover</b> (RC) Trifolium pratense	Short-lived perennial, rarely used in Niche 1. Slower growing, must be seeded earlier, killed later than other Niche 1 legume options. Establishes readily, shade tolerant, very winter-hardy, inexpensive. Moderate N fixation. Best on good soils with high fertility; tolerates some wetness. For this niche, use multi-cut medium or one-cut mammoth varieties. Consider spring oat nurse or wheat/triticale companion. Inoculate! Cross inoculates with crimson or white clover. See also Niche 6.
Legumes	Crimson Clover (CC) Trifolium incarnatum	Popular in VA. May not reliably overwinter at highest elevations in VA. Earlier seeded, more fall growth, earlier spring bloom than hairy vetch. Short, upright growth habit. Good forage, good N-fixer, typically with slower residue breakdown & N release than vetch. Shade tolerant. Showy red blooms, good for pollinators. Can reseed quickly & become weed. Mixes especially well with barley, annual ryegrass. Host to some problem nematodes. Inoculate! Cross-inoculates with red or white clover.
Legu	Austrian Winter Pea (WP) Pisum sativum subsp. Arvense aka Black Field Pea	Compare to spring pea above. Goal for winter pea is winter-hardiness: select accordingly, avoid planting too early or late. May not reliably overwinter at highest elevations in VA. Top N-fixer, good biomass & forage. Succulent residues disappear & release N faster than vetch. Low risk of reseeding & becoming weed. Vining habit, will climb small grain in mixes. Caution: Sclerotinia crown rot can take out whole fields, rotate to reduce risk. Inoculate seed! Cross inoculates with vetch. See also Niche 5.
	Woollypod Vetch (WV) Vicia villosa ssp. dasycarpa aka Lana Vetch	One of multiple vetches similar to hairy vetch (HV) – see below for HV description. Compared to HV, woollypod generally grows faster, produces more biomass, fixes more N, is less winter-hardy. Likely to overwinter in eastern VA most years; limited info on winter survival in western VA. Caution: looks like HV, some vendors caution that not all seed sold as wooly-pod is really wooly-pod. Common vetch ( <i>Vicia sativa</i> ) is possible substitute with larger seed (increase seed rates 10%). See also Niche 5.
	Hairy Vetch (HV) <sup>Vicia villosa</sup>	Reliable & widely used, but avoided by some due to weed concerns. Very winter-hardy. Little fall growth, but fast, vining spring growth makes it tops for N fixation, biomass. Residues release N fast. Good forage. Climbs small grain (SG) in mixes, also wraps up in equipment! Mixes especially well with rye. Up to 20% of seed is hard, will germinate in future as weed. Host to some problem nematodes. Inoculate seed! Cross inoculates with peas. See above for other vetch types. See also Niche 5.

		Figure	e <b>8.3</b> :	Establis	shment	Specific	ations fo	or Fall-See	ded Cove	r Crops (Se	asonal Nic	hes 1 & 2, I	Ninter-Har	dy & Winte	erkill)	
	Species			Seedin	0						Seedir	ng dates				Approx.
(g	ray shading ates Niche 2 –	Winterkill probability		b/ac, for m <b>default</b>	onoculture Accep rar	table	Seed depth	Mountair based o average f	n Oct 10	based o	ont (PM) on Oct 20 first freeze	Coastal I based o	• •	first fre	r <b>after avg.</b> eze in fall or DAFF	<b>maturity</b> MB = max. biomass / VS =
e	expected to winterkill)	Wir prol	Drill	Bcast + incorp	Drill	Bcast + incorp	(inch)	Preferred	Possible	Preferred	Possible	Preferred	Possible	Preferred	Possible	viable seed (use as general guideline only)
	Spring Oat (SO)	high to mid	80	110	65 to 125	100 to 165	0.5 to 1.5	Aug 1 to Aug 20	Jul 20 to Sep 5	Aug 10 to Sep 1	Aug 1 to Sep 15	Aug 20 to Sep 10	Aug 10 to Sep 25	70 to 50 DBFF	80 to 35 DBFF	Winterkills before VS
	Annual Ryegrass (AR)	low	15	25	10 to 20	20 to 30	0.25 to 0.5	Aug 10 to Sep 1	Aug 1 to Sept 20	Aug 20 to Sep 10	Aug 10 to Oct 1	Sep 1 to Sep 20	Aug 20 to Oct 10	60 to 40 DBFF	70 to 20 DBFF	???
	Winter Oat (WO) PM &	low	80	110	65 to 125	100 to 165	0.5 to 1.5	not suited	not suited	Sep 10 to Sep 30	Sep 5 to Oct 5	Sep 20 to Oct 10	Sep 15 to Oct 15	40 to 20 DBFF	45 to 15 DBFF	Similar timing to wheat
Grasses	Barley (BA)	very low	100	140	50 to 150	75 to 200	0.75 to 2.0	Aug 10 to Sep 10	Aug 1 to Oct 10	Aug 20 to Sep 20	Aug 10 to Oct 20	Sep 1 to Oct 1	Aug 20 to Nov 1	60 to 30 DBFF	70 to 0 DBFF	Earlier to head than wheat
9	Wheat (WH)	very low	120	160	60 to 180	90 to 240	0.5 to 1.5	Aug 25 to Sep 25	Aug 15 to Oct 25	Sep 5 to Oct 5	Aug 25 to Nov 5	Sep 15 to Oct 15	Sep 5 to Nov 15	45 to 15 DBFF	55 DBFF to 15 DAFF	Heads out (MB) in May
	Triticale (TR)	very low	110	145	60 to 170	90 to 225	0.75 to 2.0	Aug 25 to Sep 25	Aug 15 to Nov 1	Sep 5 to Oct 5	Aug 25 to Nov 10	Sep 15 to Oct 15	Sep 5 to Nov 20	45 to 15 DBFF	55 DBFF to 20 DAFF	Later to head than wheat
	Rye (RY)	very low	110	145	60 to 170	90 to 225	0.75 to 2.0	Aug 15 to Oct 1	Aug 5 to Nov 10	Aug 25 to Oct 10	Aug 15 to Nov 20	Sep 5 to Oct 20	Aug 25 to Dec 1	55 to 10 DBFF	65 DBFF to 30 DAFF	Earlier to head than barley
	Forage Radish (FR)	high	8	14	6 to 12	12 to 18	0.25 to 0.5	Aug 1 to Aug 20	Jul 10 to Sep 10	Aug 10 to Sep 1	Jul 20 to Sep 20	Aug 20 to Sep 10	Aug 1 to Oct 1	70 to 50 DBFF	90 to 30 DBFF	Winterkills before VS
Forbs	Mustard (MU)	high	8	12	5 to 12	10 to 18	0.25 to 0.5	Aug 1 to Aug 20	Jul 10 to Sep 10	Aug 10 to Sep 1	Jul 20 to Sep 20	Aug 20 to Sep 10	Aug 1 to Oct 1	70 to 50 DBFF	90 to 30 DBFF	Winterkills before VS
Brassicas / Forbs	Forage Turnip (FT)	mid	5	10	2 to 8	8 to 12	0.25 to 0.5	Aug 1 to Aug 20	Jul 10 to Sep 10	Aug 10 to Sep 1	Jul 20 to Sep 20	Aug 20 to Sep 10	Aug 1 to Oct 1	70 to 50 DBFF	90 to 30 DBFF	Spring VS or winterkills
Brassi	Phacelia (PH)	high	8	12	7 to 12	10 to 14	0.25 to 0.5	Aug 1 to Aug 20	Jul 20 to Sep 1	Aug 10 to Sep 1	Aug 1 to Sep 10	Aug 20 to Sep 10	Aug 10 to Sep 20	70 to 50 DBFF	80 to 40 DBFF	Winterkills before VS
	Rapeseed (RS)	low	6	12	4 to 10	8 to 14	0.25 to 0.5	Aug 10 to Sep 1	Jul 20 to Sep 20	Aug 20 to Sep 10	Aug 1 to Oct 1	Sep 1 to Sep 20	Aug 10 to Oct 10	60 to 40 DBFF	80 to 20 DBFF	MB late Apr / early May
	Canadian Spring Pea	high to mid	60	90	50 to 80	75 to 120	1.5 to 2.5	Aug 1 to Aug 20	Jul 20 to Sep 1	Aug 10 to Sep 1	Aug 1 to Sep 10	Aug 20 to Sep 10	Aug 10 to Sep 20	70 to 50 DBFF	80 to 40 DBFF	Winterkills before VS
'ate!)	Red Clover	very low	10	12	8 to 10	10 to 12	0.25 to 0.5	Aug 5 to Aug 25	Jul 25 to Sep 5	Aug 15 to Sep 5	Aug 5 to Sep 15	Aug 25 to Sep 15	Aug 15 to Sep 25	65 to 45 DBFF	75 to 35 DBFF	MB late May to mid June
Legumes (inoculate!)	Crimson Clover	low	15	25	15 to 20	20 to 30	0.25 to 0.5	Aug 10 to Sep 1	Aug 1 to Sept 20	Aug 20 to Sep 10	Aug 10 to Oct 1	Sep 1 to Sep 20	Aug 20 to Oct 10	60 to 40 DBFF	70 to 20 DBFF	MB late April to early May
imes (	Austrian Winter Pea	low	50	75	50 to 80	75 to 120	1.5 to 2.5	Aug 20 to Sep 10	Aug 10 to Oct 1	Sep 1 to Sep 20	Aug 20 to Oct 10	Sep 10 to Oct 1	Sep 1 to Oct 20	50 to 30 DBFF	60 to 10 DBFF	MB early to mid May
Legu	Woolypod Vetch	low	20	30	15 to 25	25 to 40	0.5 to 1.0	Aug 20 to Sep 10	Aug 10 to Oct 1	Sep 1 to Sep 20	Aug 20 to Oct 10	Sep 10 to Oct 1	Sep 1 to Oct 20	50 to 30 DBFF	60 to 10 DBFF	MB early to mid May
	Hairy Vetch	very low	20	30	15 to 25	25 to 40	0.5 to 1.0	Aug 20 to Sep 10	Aug 1 to Oct 1	Sep 1 to Sep 20	Aug 10 to Oct 10	Sep 10 to Oct 1	Aug 20 to Oct 20	50 to 30 DBFF	70 to 10 DBFF	MB early to mid May

	Figure 8.4	4: List of Recommended Summer-seeded Cover Crop Species (Seasonal Niches 1 & 2)
	Species	Key Characteristics
	Sorghum- Sudangrass (SX) Sorghum bicolor x S. bicolor var. sudanese aka Sudex, Sudax	Top summer grass choice. Heat-loving, fast-growing, 6-12 ft tall, big biomass potential with lots of soil N. Top weed suppressor thru competition, alleleopathy (caution if next crop if small-seeded). Top subsoiler with thicker roots than most grasses. Good forage, but caution on prussic acid, nitrates. Improved forage types available, cultivars may vary widely. Regrows well after mow/graze. Huge biomass, reseeding & weed potential can overwhelm: mow or kill timely! Mix with cowpea, sunnhemp. Can substitute forage sorghum or sudangrass. Sugarcane aphid, new pest of sorghum species in VA, may be a problem.
Grasses	Pearl Millet (PM) Pennisetum glaucum aka Cattail Millet	Heat-loving, fast-growing option very similar to SX (see above). Compared to SX: slightly lower biomass potential; better on acid & droughty soils; less alleleopathy potential; less reputation for subsoiling; no prussic acid forage toxicity (but nitrates still a concern). Some contradictory info on PM regrowth potential, but generally expected to regrow well if mow/graze high. Improved forage types available, cultivars may vary widely. Mix with cowpea, sunhemp.
	Foxtail Millet (FM) Setaria italica (aka German or Hay Millet)	Shorter, finer-stemmed, lower-biomass option compared to SX or PM (see above). Key difference: FM is reliably killed with single mowing. Also FM matures faster, not as good on weeds or drought. Some report that FM grows little in 2 <sup>nd</sup> half of summer due to photoperiod, other don't – maybe a cultivar issue? Mix with cowpeas, soybeans. Japanese and browntop millet are similar, but might not mow-kill as well and may mature faster/reseed more easily; substitute these species if FM not available.
Forbs	Black Oilseed Sunflower (SF) Helianthus annus	Rarely used in VA, but strong potential. SF blooms very attractive to people, pollinators, wildlife. Low seeding rate means low cost. Deep branched taproot, good reputation for pulling up nutrients (but not necessarily subsoiling). Good heat and drought tolerance once established. OK weed suppressor. Adaptable in mixes – some report it grows tall in tall mix, short in short mix. Varying reports on cold tolerance; most sources say more cold tolerant than other summer covers, but still winterkills at 28° F.
Fo	Buckwheat (BW) Fagopyrum esculentum	Popular summer cover. Top weed suppressor due to very fast growth (not alleleopathy). Blooms & extra- floral nectaries tops for pollinators, beneficials. High risk of reseeding: kill or mow within 7 to 10 days after first bloom. Sets seed faster than all other covers – if reseeding a concern, don't grow in mixes. Needs warm conditions, but very low tolerance to drought or high heat. Fine root system good for topsoil conditioning, but not subsoiling. Easy to kill. Books say good for unlocking soil phosphorous (P).
	Forage Soybean (FS) <sub>Glycine max</sub>	Similar to cowpea for cover crop use. Compared to cowpea: more tolerant of cool weather, wet soils; less tolerant of drought, pests, poor soil fertility. Good N-fixation, biomass, and forage potential. Many varieties available; use late-maturing or forage cultivars for high biomass. Bushy growth habit, mixes better with short grasses like FM. Not good rotation for grain systems with cash crop soybeans. Low reseeding & weed risk. Inoculate! Does not cross-inoculate with other legumes in this manual.
Legumes	<b>Cowpea (CP)</b> Vigna unguiculata aka Crowder or Southern or Blackeyed Pea	Top summer legume. Very heat & drought tolerant once established, deep taproot, tolerates low fertility. Grows fast, good biomass & forage, high-N fixation potential, good weed suppressor. Extrafloral nectaries key for beneficial insects. Some suppression for problem nematodes. Some shade tolerance = good for mixes. Many varieties available; use forage or cover crop cultivars, with bush types for short mixes, vine or runner types for tall mixes. Needs heat; caution in VA mountains. Low reseeding & weed risk. Inoculate! Cross-inoculates with peanut, sunnhemp.
	Sunnhemp (SH) Crotolaria juncea L. aka Sunnhemp	Tall tropical legume new to VA. Grows well in late summer, vendors encourage using it for winterkill (Niche 4). Reported to fix lots of N in short time. Spindly growth habit with narrow leaves = seems better choice for mixes than monoculture. Becomes stemmy as matures. Some VA users report good forage potential in VA. Interesting yellow blooms; low weed risk, but with enough time can set viable seed. Mix with SX, PM, SF. Inoculate seed! Cross-inoculates with CP.

				Figure 8	.5: Es	tablishr	nent Speci	fications f	or Summe	r-Seeded S	Species <i>(Se</i>	asonal Nich	es 3 & 4*)			
		()	<b>Seedin</b> b/ac, for m	•	s)					Seedin	g dates		Days after	last spring	Pro	Approx. maturity*
	Species		default	Accep	table Ige	Seed depth	<b>Mountair</b> based on I freeze, Oct 1	May 1 last	based on a	<b>mont</b> Apr 20 last 20 first freeze	Coasta based on a freeze, Nov	Apr 10 last	freeze (DA before first		Probability crop regrows after mowing	MB = max. biomass / VS = viable seed
		Drill	Bcast+ incorp	Drill	Bcast+ incorp	(inch)	Preferred	Possible	Preferred	Possible	Preferred	Possible	Preferred	Possible	rrop regrows mowing	(use as general guideline only)
	Sorghum- Sudangrass (SX)	35	45	20 to 50	30 to 70	0.5 to 1.0	Jun 20 to Aug 10	Jun 1 to Aug 25	Jun 10 to Aug 20	May 20 to Sep 5	Jun 1 to Sep 1	May 10 to Sep 15	50 DALF to 60 DBFF	30 DALF to 45 DBFF	very high	MB: 65 to 75 days after plant (DAP)
Grasses	Pearl Millet (PM)	20	30	10 to 30	20 to 40	0.5 to 1.0	Jun 20 to Aug 10	Jun 1 to Aug 25	Jun 10 to Aug 20	May 20 to Sep 5	Jun 1 to Sep 1	May 10 to Sep 15	50 DALF to 60 DBFF	30 DALF to 45 DBFF	high	MB: 60 to 70 days after plant (DAP)
	Foxtail Millet (FT)	20	30	15 to 30	20 to 40	0.25 to 0.75	Jun 20 to Jul 20	Jun 1 to Aug 20	Jun 10 to Aug 1	May 20 to Sep 1	Jun 1 to Aug 10	May 10 to Sep 10	50 DALF to 80 DBFF	30 DALF to 50 DBFF	very low	MB: 60 DAP VS: 75 DAP
S	Black Oil Sunflower (SF)	5	10	3 to 6	6 to 12	0.75 to 1.75	May 20 to July 25	May 10 to Aug 10	May 10 to Aug 5	May 1 to Aug 20	May 1 to Aug 15	Apr 20 to Sep 1	20 DALF to 75 DBFF	10 DALF to 60 DBFF	very low	MB: 80 DAP VS: 120 DAP
Forbs	Buckwheat (BW)	60	80	40 to 100	60 to 120	0.5 to 1.5	May 25 to Aug 10	May 15 to Aug 25	May 15 to Aug 20	May 5 to Sep 5	May 5 to Sep 1	Apr 25 to Sep 15	25 DALF to 60 DBFF	15 DALF to 45 DBFF	low	MB as fast as 30 DAP / VS as fast as 45 DAP
(Inoculate!)	Forage Soybean (FS)	60	90	40 to 100	60 to 130	0.75 to 1.5	Jun 10 to July 15	May 20 to Aug 1	Jun 1 to July 25	May 10 to Aug 10	May 20 to Aug 5	May 1 to Aug 20	40 DALF to 85 DBFF	20 DALF to 70 DBFF	low	MB: 50 to 75 days after plant (DAP)
	Cowpea (CP)	50	80	30 to 90	50 to 120	1.0 to 1.5	Jun 20 to Jul 25	Jun 1 to Aug 10	Jun 10 to Aug 5	May 20 to Aug 20	Jun 1 to Aug 15	May 10 to Sep 1	50 DALF to 75 DBFF	30 DALF to 60 DBFF	low	MB: 50 to 90 VS: 90 to 120 DAP
Legumes	Sunnhemp (SH)	20	30	15 to 45	25 to 60	0.5 to 1.0	Jun 20 to Jul 25	Jun 1 to Aug 10	Jun 10 to Aug 5	May 20 to Aug 20	Jun 1 to Aug 15	May 10 to Sep 1	50 DALF to 75 DBFF	30 DALF to 60 DBFF	very low	MB: 90 DAP VS: 120+ DAP

\* Use maturity information to estimate whether cover will reach maturity prior to frost. If not, use timely mowing to retard seed set and/or terminate using other methods.

	Figure	8.6: List of Recommended Spring-seeded Cover Crop Species (Seasonal Niche 5)
	Species	Key Characteristics & Considerations
	Spring Oat (SO)	See fall-seeded species list for details on SO. Top spring grass choice. Select spring types that go to stalk/head/seed without vernalization. At maturity, SO has lower C:N than other small grains (SG). Use low rate as nurse for spring-seeded perennials. Classic spring mix is SO + peas. SO is also Niche 2 option.
Grasses	Small Grains (SG) <sup>Barley, wheat,</sup> triticale, rye	See fall-seeded species list for details on these SG options. Most SG in VA is winter type – needs vernalization to produce stalk/head/seed. Winter SG seeded in spring might not vernalize; if does not vernalize, in theory will stay short with no stalk. This might be good or bad – depends on your purpose. If stems/residue needed, seed winter types early or use spring oat or spring type SG.
	Annual Ryegrass (AR)	See fall-seeded species list for details on AR. Likely to provide good cover if seeded in spring; total biomass production, if and when will start reproductive phase, etc. less certain. Control before seed set. If still vegetative, will fade out fast in heat of summer.
	Forage Radish (FR)	See fall-seeded species list for details on FR. For typical VA varieties, spring seeding gives different result from fall seeding. Much less root and top growth, bolts and flowers very quickly. Attractive white flowers. Thus, plant in spring primarily to add fast bloom, diversity to mixes. Some varieties may differ.
orbs	Mustard (MU)	See fall-seeded species list for details on MU. Spring growth pattern may vary by cultivar; research & match variety to meet needs. Initial observations in VA indicate spring results similar to radish – much less biomass, bolts & flowers quick. Use in spring mainly for adding diversity, yellow blooms to mixes.
Brassicas / Forbs	Phacelia (PH)	See fall-seeded species tables for details on PH. Initial observations indicate spring seeding is best for producing PH blooms. Expect modest spring PH biomass, but longer growth period before flowering than radish, mustard. Showy blue PH blooms very good for pollinators, main reason to seed in spring.
Bra	Forage Turnip (РН)	See fall-seeded species tables for details on FT. Spring seeding likely provides similar results to radish and mustard (see above) – limited biomass, fast flowering. Spring results may be highly cultivar-specific. Do your own research and match varieties to your needs.
	Rapeseed (RS)	See fall-seeded species tables for details on RS. Like small grain, winter and spring types are available. We observed spring-seeded winter RS put on more biomass than radish or mustards before flowering, but still less biomass than if fall seeded. May vary by cultivar – do your own research.
	Canadian Spring Pea (SP)	See fall-seeded species list for details on SP. Top legume choice for early spring seeding. Select fast- growing spring types. Expect lower biomass & total N fixation compared to overwintered peas. Mixes well with spring oat. Inoculate! Cross-inoculates with vetch. Use same types for Niche 2.
mes	Austrian Winter Pea (WP)	See fall-seeded species list for details on WP. Expect slightly slower growth and less biomass than with spring pea (see above), but often similar results. Lower total biomass potential if spring seeded compared to standard fall seeding. Inoculate! Cross-inoculates with vetch. See also Niche 1.
Legumes	Woollypod Vetch (wv)	See fall-seeded species list for details on WV. Our second choice for short-term spring N fixation (peas are first choice). One of multiple specialty vetches similar to hairy vetch (HV). Typically expected to provide more biomass than spring-seeded HV. Common vetch ( <i>Vicia sativa</i> ) option is larger seeded, increase rate by 25%. Rare in VA are purple vetch and chickling vetch – likely low winter-hardiness, but might be better spring options. Do your own research. Inocluate! Cross-inoculates with pea.
	Hairy Vetch (HV)	See fall-seeded species list for details on HV. May not grow as well when spring-seeded as WV or other specialty vetches (see above), but advantage of HV is availability. Inoculate! Cross-inoculates with peas.

		Fig	ure 8.7:	Estak	olishme	nt Speci	fications f	or Spring-	seeded, F	rost-hardy	<mark>y Cover Cr</mark>	op Specie	s (Seasona	l Niche 5)	
		(	<b>Seedin</b> Ib/ac, for m	<b>g rates</b> onoculture	es)	Seed	Mountair	n & Valley	Pied	Seedin mont	g dates Coasta	al Plain	Days befo	re average	<b>Approx. maturity</b> MB = max. biomass /
	Species	Base /	default	Accep rar	<u> </u>	depth (inch)		n May 1 ast freeze)		on Apr 20 ast freeze)	•	n Apr 10 ast freeze)		ng freeze BLF)	VS = viable seed (use as general
		Drill	Bcast + incorp	Drill	Bcast + incorp		Preferred	Possible	Preferred	Possible	Preferred	Possible	Preferred	Possible	guideline only)
	Spring Oat (SO)	80	110	65 to 125	100 to 165	0.5 to 1.5	Mar 15 to Apr 5	Mar 5 to Apr 20	Mar 5 to Mar 25	Feb 25 to Apr 10	Feb 25 to Mar 15	Feb 15 to Apr 1	45 to 25 DBLF	55 to 10 DBLF	MB 60 to 90 days after planting (DAP)
Grasses	Barley, Wheat, Triticale, Rye		in seeding grains from		•		Mar 15 to Apr 5	Mar 5 to Apr 20	Mar 5 to Mar 25	Feb 25 to Apr 10	Feb 25 to Mar 15	Feb 15 to Apr 1	45 to 25 DBLF	55 to 10 DBLF	Winter types should head out if use preferred dates
	Annual Ryegrass (AR)	15	25	10 to 20	20 to 30	0.25 to 0.5	Apr 1 to Apr 20	Mar 20 to May 1	Mar 20 to Apr 10	Mar 10 to Apr 20	Mar 10 to Apr 1	Mar 1 to Apr 10	30 to 10 DBLF	40 to 0 DBLF	???
	Forage Radish (FR)	8	14	6 to 12	12 to 18	0.25 to 0.5	Apr 1 to Apr 20	Mar 20 to May 1	Mar 20 to Apr 10	Mar 10 to Apr 20	Mar 10 to Apr 1	Mar 1 to Apr 10	30 to 10 DBLF	40 to 0 DBLF	MB 50 to 70 DAP; little root; quick to bloom
orbs	Mustard (MU)	8	12	5 to 12	10 to 18	0.25 to 0.5	Apr 1 to Apr 20	Mar 20 to May 1	Mar 20 to Apr 10	Mar 10 to Apr 20	Mar 10 to Apr 1	Mar 1 to Apr 10	30 to 10 DBLF	40 to 0 DBLF	MB 50 to 70 DAP; quick to bloom; cultivars vary
Brassicas / Forbs	Forage Turnip (FT)	5	10	2 to 8	8 to 12	0.25 to 0.5	Apr 1 to Apr 20	Mar 20 to May 1	Mar 20 to Apr 10	Mar 10 to Apr 20	Mar 10 to Apr 1	Mar 1 to Apr 10	30 to 10 DBLF	40 to 0 DBLF	Cultivars vary
Bras	Phacelia (PH)	8	12	7 to 12	10 to 14	0.25 to 0.5	Apr 1 to Apr 20	Mar 20 to May 1	Mar 20 to Apr 10	Mar 10 to Apr 20	Mar 10 to Apr 1	Mar 1 to Apr 10	30 to 10 DBLF	40 to 0 DBLF	MB 60 to 80 DAP; showy blue blooms 60 to 90 DAP
	Rapeseed (RS)	6	12	4 to 10	8 to 14	0.25 to 0.5	Apr 1 to Apr 20	Mar 20 to May 1	Mar 20 to Apr 10	Mar 10 to Apr 20	Mar 10 to Apr 1	Mar 1 to Apr 10	30 to 10 DBLF	40 to 0 DBLF	MB 60 to 80 DAP; slower to bolt & bloom than FR
e!)	Canadian Spring Pea (SP)	60	90	50 to 80	75 to 120	1.5 to 2.5	Mar 20 to Apr 10	Mar 10 to Apr 20	Mar 10 to Apr 1	Mar 1 to Apr 10	Mar 1 to Mar 20	Feb 20 to Apr 1	40 to 20 DBLF	50 to 10 DBLF	MB 60 to 90 days after planting (DAP)
(inoculate!)	Austrian Winter Pea (WP)	50	75	50 to 80	75 to 120	1.5 to 2.5	Mar 20 to Apr 10	Mar 10 to Apr 20	Mar 10 to Apr 1	Mar 1 to Apr 10	Mar 1 to Mar 20	Feb 20 to Apr 1	40 to 20 DBLF	50 to 10 DBLF	MB 60 to 90 days after planting (DAP)
Legumes (	Woolypod Vetch (WV)	20	30	15 to 25	25 to 40	0.5 to 1.0	Apr 1 to Apr 20	Mar 20 to May 1	Mar 20 to Apr 10	Mar 10 to Apr 20	Mar 10 to Apr 1	Mar 1 to Apr 10	30 to 10 DBLF	40 to 0 DBLF	MB 60 to 90 days after planting (DAP)
Leg	Hairy Vetch (HV)	20	30	15 to 25	25 to 40	0.5 to 1.0	Apr 1 to Apr 20	Mar 20 to May 1	Mar 20 to Apr 10	Mar 10 to Apr 20	Mar 10 to Apr 1	Mar 1 to Apr 10	30 to 10 DBLF	40 to 0 DBLF	MB 60 to 90 days after planting (DAP)

	Figu	are 8.8: List of Recommended Perennial Cover Crop Species (Seasonal Niche 6)
	Species	Key Characteristics
Grasses	<b>Tall Fescue</b> ( <b>TF</b> ) Festuca arundinacea	Most competitive, persistent perennial cool-season grass in VA, especially in warmer regions. Top choice for low-maintenance cover, erosion control, soil building. Low cost; deep roots; high biomass esp. in spring/fall with ample soil N; tolerant of drought, wet soils, poor soils. Most VA fescue infected with endophyte fungus – lowers forage value, but plants more durable. Forage and turf types available. Improved, endophyte-free cultivars are better forage, less persistent stands. Hay, graze, or clip to minimize seed set, keep stand vegetative. If managed like hay or occasionally clipped, mix with red clover, alfalfa. If managed like turf with continuous low mowing or grazing, mix with white clover. Best if fall-seeded, but spring can work. Consider seeding with small grain nurse crop that will be harvested/mowed off to release the perennial.
U	<b>Orchardgrass</b> (OG) Dactylis glomerata	Widely-adapted perennial cool-season grass, especially in cooler regions of VA. Higher forage quality than TF (see above), but not as tolerant of heat, drought, heavy grazing, low mowing, poor soils. Tops for forage and good for biomass, erosion control, soil building on fields with strong fertility & management. Not long-lived in warmer regions of VA, but can fill perennial cover crop window of 1 to 3 summers anywhere in state on good soils. Hay, graze, or clip to minimize seed set, keep stand vegetative. Will not persist unless mow high/rotationally graze. Mix with red clover, alfalfa. Fall seeding is best. Consider seeding with small grain nurse crop that will be harvested/mowed off to release the perennial.
	<b>Alfalfa (AL)</b> Medicago sativa	Top legume hay crop, very deep taproot, top N fixer. Expensive, best for longer windows (2 to 4 summers) and double-duty as forage & soil builder. Needs high soil pH, good fertility; not for wet soils. Super deep roots = drought tolerant. Dormant in winter; mix with cool-season perennial grass (e.g., orchardgrass) or overseed with annual grass (e.g, wheat) for winter cover and to moderate C:N ratio at termination. Cut for hay or clip occasionally to keep vegetative and maintain stand. For hay, 1 <sup>st</sup> cut at bud stage, next cuts every 30-40 days (late bud to ½ bloom), last cut in fall in time for 8" regrowth. Consider seeding with nurse of spring oats at low rate or small grains that will be harvested/mowed off to release perennial understory. Inoculate! Cross-inoculates with sweetclover.
umes	<b>Red Clover</b> (RC) Trifolium pratense	Short-lived perennial, often lasts two years. Multi-cut "medium" types best for this niche. Upright plant often used for hay, very winter-hardy, inexpensive, resists some problem nematodes, good taproot. Top N fixation, forage, blooms. Needs good soils & fertility; tolerates some wetness. Keep hayed (¼-½ bloom) or clipped high to avoid seed set, keep stand vegetative. Mix with grasses like orchardgrass or fescue to moderate C:N ratio at termination. Consider seeding with spring oat at low rate or small grain that will be harvested/mowed to "release" clover understory. Inoculate! Cross inoculates with crimson or white clover. See also Niche 1.
Legur	White Clover (WC) Trifolium repens aka Intermediate, Common, or Dutch White Clover	Low-growing perennial, most tolerant clover for shade, traffic, tight mowing/grazing, acid/poor soil. As cover crop, a top use is as mowed living mulch in walkways, alleyways, understory. Shallow roots, spreads by lateral-growing stolons. Good N fixer, pollinator-friendly blooms. Persists and competes best if mowed low; can last many years. Two other types available: "wild white" is shorter; Ladino white is taller (for orchardgrass-type pastures). To make a mix with common white clover, use low-growing, mowing-tolerant fescue or other shorter grasses. Inoculate! Cross inoculates with crimson or red clover.
	Yellow Blossom Sweetclover (SC) Melilotus officinalis	Biennial known for deep subsoiling, N fixation. Prefers mild conditions, but most drought-tolerant legume once established. Not for wet soils. Historically a top green manure. Now rarely grown, so practical info hard to find in VA – do your research and start small! Suggested use: plant early spring, growth 1 <sup>st</sup> season is mostly underground, should not flower, avoid mowing. After overwintering, 2 <sup>nd</sup> -season growth is above-ground – high biomass & N fixation, sweet-smelling blooms. Hard-seeded, some planted seed may germinate in future seasons. Lots of small seed, control before they are viable. Inoculate! Cross-inoculates with alfalfa. Option: Hubam annual white sweetclover is also seeded in spring, but doesn't overwinter.

			Figure 8	8.9: Co	over Cro	p Establ	lishment Spec	ifications fo	or Biennial/P	erennial Spe	cies (Seasona	l Niche 6)		
			Seedin	g rates						Seeding	dates			
		,	lb/ac, for m		<u> </u>	Seed	Mountain			mont		al Plain	Days befor	
	Species		se or		otable	depth	based on May			r 20 last avg. first avg. fragge	,	or 10 last avg. first avg. freeze	freeze (DBFF),	•
			fault Bcast +		nge Bcast +	(inch)	freeze, Oct 10 fir			first avg. freeze		first avg. freeze	last spring fr	
		Drill	incorp	Drill	incorp		Preferred	Possible	Preferred	Possible	Preferred	Possible	Preferred	Possible
	<b>T</b> -11 <b>F</b> -1 <b>(TF</b> )	20		15 to	20 to	0.25	Fall: Aug 15 to Sep 10	Fall: Aug 1 to Oct 5	Fall: Aug 25 to Sep 20	Fall: Aug 10 to Oct 15	Fall: Sep 5 to Oct 1	Fall: Aug 20 to Oct 25	Fall: 55 to 30 DBFF	Fall: 70 to 5 DBFF
ses	Tall Fescue (TF)	20	25	20	25	to 0.50	Spring: Mar 15 to Apr 5	Spring: Mar 1 to Apr 25	Spring: Mar 5 to Mar 25	Spring: Feb 20 to Apr 15	Spring: Feb 25 to Mar 15	Spring: Feb 10 to Apr 5	Spring: 45 to 25 DBLF	Spring: 60 to 5 DBLF
Grasses	Orchardgrass				12 to	0.25	Fall: Aug 15 to Sep 5	Fall: Aug 5 to Oct 1	Fall: Aug 25 to Sep 15	Fall: Aug 5 to Oct 10	Fall only: Sep 5 to Sep 25	Fall: Aug 25 to Oct 20	Fall: 55 to 35 DBFF	Fall: 65 to 10 DBFF
	(OG)	12	16	8 to 15	20	to 0.50	Spring: Mar 15 to Apr 1	Spring: Mar 5 to Apr 15	Spring: Mar 5 to Mar 20	Spring: Feb 25 to Apr 5	NA	Spring: Feb 15 to Mar 25	Spring: 40 to 30 DBLF (not C.Plain)	Spring: 55 to 15 DBLF
	Alf-16- (AL)	20	25	15 to	20 to	0.25	Fall: Aug 10 to Sep 1	Fall: Aug 1 to Sep 20	Fall: Aug 20 to Sep 10	Fall: Aug 10 to Oct 1	Fall: Sep 1 to Sep 20	Fall: Aug 20 to Oct 10	Fall: 60 to 40 DBFF	Fall: 70 to 20 DBFF
	Alfalfa (AL)	20	25	20	25	to 0.50	Spring: Mar 20 to Apr 10	Spring: Mar 1 to Apr 20	Spring: Mar 10 to Apr 1	Spring: Mar 1 to Apr 10	Spring: Mar 1 to Mar 20	Spring: Feb 20 to Apr 1	Spring: 40 to 20 DBLF	Spring: 50 to 10 DBLF
(iəi					10 to	0.25	Fall: Aug 10 to Sep 1	Fall: Aug 1 to Sep 20	Fall: Aug 20 to Sep 10	Fall: Aug 10 to Oct 1	Fall: Sep 1 to Sep 20	Fall: Aug 20 to Oct 10	Fall: 60 to 40 DBFF	Fall: 70 to 20 DBFF
(inoculate!)	Red Clover (RC)	10	12	8 to 12	15	to 0.50	Spring: Mar 20 to Apr 10	Spring: Mar 1 to Apr 20	Spring: Mar 10 to Apr 1	Spring: Mar 1 to Apr 10	Spring: Mar 1 to Mar 20	Spring: Feb 20 to Apr 1	Spring: 40 to 20 DBLF	Spring: 50 to 10 DBLF
Legumes (	White clover	_				0.25	Fall: Aug 10 to Sep 1	Fall: Aug 1 to Sep 20	Fall: Aug 20 to Sep 10	Fall: Aug 10 to Oct 1	Fall: Sep 1 to Sep 20	Fall: Aug 20 to Oct 10	Fall: 60 to 40 DBFF	Fall: 70 to 20 DBFF
Legi	(WC)	5	10	3 to 9	5 to 14	to 0.50	Spring: Mar 20 to Apr 10	Spring: Mar 1 to Apr 20	Spring: Mar 10 to Apr 1	Spring: Mar 1 to Apr 10	Spring: Mar 1 to Mar 20	Spring: Feb 20 to Apr 1	Spring: 40 to 20 DBLF	Spring: 50 to 10 DBLF
	Yellow blossom	10	15	644.42	10 to	0.25	NA	NA	NA	NA	NA	NA	NA	NA
	sweetclover (SC)	10	15	6 to 12	20	to 0.50	Spring: Apr 1 to Apr 20	Spring: Mar 20 to May 1	Spring: Mar 20 to Apr 10	Spring: Mar 10 to Apr 20	Spring: Mar 10 to Apr 1	Spring: Mar 1 to Apr 10	Spring: 30 to 10 DBLF	Spring: 40 to 0 DBLF

		<u>Virginia N</u>	IRCS	S Fa	ll C	ove	r Cı	rop	See	din	g D	ate	Ch	art	la	te-si	umr	mer	- &	fall	-see	ede	d s	pec	ies)						
		Screen / "auto-date"	vers	ion:	Ente	er yo	ur a	iver	age j	first	free	ze (3	<u>32</u> a	leg.	F.)	date	e in p	oink	cell,	othe	er da	ates	will	l fill	auto	mat	tical	ly			
Lat	te-Su	mmer- & Fall-Seeded Cover	Days			days fore			days fore			days fore		45 d befo				days fore		15 d bef			-	g 1st eze			days Tter		30 da afte		
C	rop S	easonal Niches, Functional	-		26	-Jul	5-/	Aug	15-	Aug	25-	Aug	4-	Sep	14	I-Sep	24-	-Sep	4-(	Oct	14-	Oct	24	-Oct	3-	Nov	13-	Nov	23-N	lov	3-Dec
	Gro	ups, and Species Names	Dates	21	-Jul	31-	Jul		Aug	20-	Aug	30-	Aug	9-S	ер	19-	-Sep	29-	Sep	9-0	Oct	19-	Oct	29	-Oct	8-1	Nov	18-N	ov	28-N	lov
	Ş	Sorghum-Sudangrass (SX)	$\leftarrow$											SX	1																
	Grass	Pearl Millet (PM)	$\leftarrow$											<mark>PM</mark>																	
<mark>&amp; 4</mark>	0	Foxtail Millet (FM)	$\leftarrow$										FM															Fa	rlior	seed	ding
m	Forb	Black Oil Sunflower (SF)	$\leftarrow$								SF				1															or the	
Niche	Fo	Buckwheat (BW)	$\leftarrow$											<mark>BW</mark>														S	peci	es-s	ee
Nic	ne	Forage Soybean (FS)	÷						FS																				•	g/ea	
	gume	Cowpea (CP)	÷								СР																	sun	nme	r pla	nting
	Le	Sunnhemp (SH)	$\leftarrow$								SH				J																
		Spring Oat (SO)						SO								SO															
		Annual Ryegrass (AR)								AR						8			AR												
species names shaded)	s	Winter Oat (WO)					No	ot for	Mour	ntain	and	Valley	/ Regi	ion	WC	ס 🎆				WO	N	lot fo	r Mo	untai	n & V	/alley	regio	on			
nad	Grass	Barley (BA)								В													В								
s sł	0	Wheat (WH)											W													W					
me		Triticale (TR)											Т														Т				
па		Rye (RY)									R																		R		
cies	ą	Forage Radish (FR)				FR											FR														
bed	/ Forb	Mustard (MU)				MU											MU														
2 5		Forage Turnip (FT)				FT											FT														
che	Brassica	Phacelia (PH)						PH							PH																
(Niche 2	BI	Rapeseed (RS)						RS											RS												
7		Canadian Spring Pea (SP)						SP							SP																
1 &		Red Clover (RC)							RC							RC															
he	-egume	Crimson Clover (CC)								CC						8			CC												
Niche	Leg	Austrian Winter Pea (WP)										WP									WP										
		Woolypod Vetch (WV)		No	ot for	Mour	ntain	and	Valley	y Regi	on	WV									WV	Ν	lot fo	or Mo	untai	n & V	alley	region	1		
		Hairy Vetch (HV)						<u> </u>		ΗV											HV										
	Grass	Tall Fescue (TF)								TF												TF									
9 e	Gr	Orchardgrass (OG)									OG						8				OG										
Niche	ne	Alfalfa (AL)								А									А									<u>KEY</u>			
Ż	Legume	Red Clover (RC)								RC									RC								=	prefer	red (	lates	
	Le	White clover (WC)								WC									WC								=	possi	ble d	ates	

Figure 9.1: Planting Date Calendar for Late Summer- & Fall-seeded Species – "Date-by-Hand" Version

			Virginia NRCS	5 Sp	oring	g Covei	· Cr	op S	See	ding	Da	ate Cha	art (s	prir	1g- 8	. ear	'ly-si	umr	ner	-see	ede	d sp	eci	es)					
			Screen / "auto-fill	" ve	rsior	n: Enter	avei	rage	e last	t free	ze (	′32 deg.	F.) da	ite ii	n pin	k cell	, oth	er da	ites	will	auto	omai	tica	lly fil	1				
Spri	ng-	& I	Early-Summer-Seeded Cover	Days	75 c	lays		days		45 da			days		15 day		-	. last			lays			lays		45 da	· ·		60 days
-	-		asonal Niches, Functional		bef	ore		fore		befo			fore		before		-	eze		af			-	ter		afte			after
	-		ps, and Species Names	Dates		2-Feb Jan 7-	12- Feb	-Feb	22- -Feb	Feb 27-F		Mar 14- 9-Mar		24-M ar	lar 29-Ma	3-Apr	-Apr	Apr 18-	23 Apr	Apr 28-	3-N Anr	⁄lay 8-№		May		Vlay 28-IV	2-Ju	ın 7-Ju	12-Jun
	0.			Δ				<u> </u>		271					23 1410			10		20			iu y	1	viay	20 14	id y	- Ju	
	SS	-	Sorghum-Sudangrass (SX)	_										_					ſ					SX					$\rightarrow$
4	Grass	-	Pearl Millet (PM)		Late	r seeding		-		$ \vdash $				_		_								PM					$\rightarrow$
જ			Foxtail Millet (FM)	4		s OK for	Ŀ																	FM					$\rightarrow$
e 3	Forb	-	Black Oil Sunflower (SF)			e species ee late	· F	-						_						SF	-								<u>→</u>
Niche		_	Buckwheat (BW)	H		mer/fall	⊢							_	-	_					BW	FC							$\rightarrow$
z	gume	_	Forage Soybean (FS)	H		anting	╞							_		_						FS		<b>C</b> D					<u>→</u>
	Legu	-	Cowpea (CP)		ca	lendar	⊢			$\vdash$				_	-	_	_							CP					$\rightarrow$
			Sunnhemp (SH)		1			1																SH					$\rightarrow$
		-	Spring Oat (SO)						SO						S												_		
	ى د	. –	Rye (RY)		-				R T					_	F	_											_		
	Grass	-	Triticale (TR)					-	_						ר v	_											_		
	0	-	Wheat (WH)						W B					_	V E	_											_	—	——
		-	Barley (BA)		+				В			AR				5 	AR										-	—	
ы			Annual Ryegrass (AR)									FR					FR										-	+	——
je L	/ Forb	-	Forage Radish (FR) Mustard (MU)					-				MU					MU										_		
Niche	a / I	-	Forage Turnip (FT)				<u> </u>	-				FT					FT										+	-+	
	Brassica	-	Phacelia (PH)									PH					PH										+	-+	——
	Bra	-	Rapeseed (RS)									RS					RS												
			Canadian Spring Pea (SP)							SP					S	P													—
	a M	-	Austrian Winter Pea (WP)							WP					V												-		
	Legume	0	Woolypod Vetch (WV)									WV					WV												
	د	-	Hairy Vetch (HV)									HV					HV											-	
	SS	3	Tall Fescue (TF)		1			TF								TF													
	Grass		Orchardgrass (OG)		, Not fo	r C. Plain	regio		OG					(	OG		or Coa	stal P	lain	regio	n								
e 6			Alfalfa (AL)				-			Α					4	1				-									
Niche	me	2	Red Clover (RC)							RC					R	С									8	KEY			
2	Legume	0	White Clover (WC)							WC					W					Ì						prefer	red d	lates	
	L _		Yellow Bl. Sweetclover (SC)					1				SC					SC							~~~~~~	=	possil	ble da	ates	

#### Figure 9.2: Planting Date Calendar for Spring- & Early Summer-Seeded Species – "Date-by-Hand" Version

#### Figure 9.3: Mixes: Top Tips & Key Concepts

#### Top Tips for Mastering Cover Crop Mixes

- 1. Study and try the species in this manual
- 2. Study and try the mixes in this manual
- 3. Plan, plant, and learn from your own mixes

#### Cover Crop Mix Key Concepts

- 4. Mixes let you fit more into a single seeding:
  - More purposes
  - More functional groups
  - More balanced C:N ratios
  - More seasonal niches
- 5. Mixes mean tradeoffs (and aren't always best)
- 6. High-diversity cocktails are new, mixes aren't
- 7. Focus on purpose first, diversity next
- 8. What's your mix strategy: Functional diversity, functional redundancy, or both?
  - Functional diversity: Include species from multiple functional groups
  - Functional redundancy: Include multiple species from same functional group.
- 9. Reality check: Is the available gap right for a mix?
  - Multi-purpose mixes typically need to be planted earlier, terminated later, or both.
  - Is the gap in your rotation wide enough?

#### Figure 9.4: Are Species in the Mix Compatible?

- 1. Are seeding dates compatible?
- 1. Are maturity and termination dates compatible?
- 2. Are growth habit and rates compatible?
- 3. Are seeding depths & methods compatible?

#### Figure 9.5: Setting Seeding Rates in Mixes

- 1. To set seeding rates in mixes, we recommend:
  - a. Fraction-of-base-rate (FBR) method
  - b. Our mix seeding rate worksheets
- 2. <u>The FBR Method, step by step</u>:
  - a. Choose your base rate for each species
  - b. Assign your desired FBR to each species
    - See Fig. 9.7 for guidance on FBR selection
  - c. Sum species FBR values to get total mix FBR
  - d. Compute seeding rate for each species
  - e. Sum species seed rates to get total mix rate
  - f. Compute % of seed mix by weight by species
  - g. Sum % of seed mix by weight for each species to get check that sum equals 100%

#### Figure 9.6: Setting Seeding Rates for Two Mixtures using Fraction-of-base-rate (FBR) Method and Our Worksheets

			Α	В	С	D1	E1	F1	D2	E2	F2
La	te Su	mmer- & Fall-Seeded Cover	Base	e Rate (Ib	o/ac)	Examp	e Mix 1:	RY & RS	Example	Mix 2: Di	verse mix
c	•	easonal Niches, Functional ups, and Species Names	Drill rate	Bcast + incorp rate	Chosen base rate	Fraction of base rate	Species rate (Ib/ac)	% of seed mix by weight	Fraction of base rate	Species rate (Ib/ac)	% of mix by weight
	s	Sorghum-Sudangrass (SX)	35	45							
	Grass	Pearl Millet (PM)	20	30							
<u>&amp; 4</u>	0	Foxtail Millet (FM)	20	30							
ŝ	Forb	Black Oil Sunflower (SF)	5	10							
Niche	Fo	Buckwheat (BW)	60	80							
Nic	ы	Forage Soybean (FS)	60	90							
	Legume	Cowpea (CP)	50	80							
	Le	Sunnhemp (SH)	20	30							
		Spring Oat (SO)	80	110	80				0.15	12.0	22%
		Annual Ryegrass (AR)	15	25							
(pə	s	Winter Oat (WO)	80	110							
(Niche 2 species names shaded)	Grass	Barley (B)	100	140							
s sh	6	Wheat (W)	120	160							
me:		Triticale (T)	110	145							
na		Rye (RY)	110	145	110	0.50	55.0	95%	0.15	16.5	31%
sies	ą	Forage Radish (FR)	8	14	8				0.15	1.2	2%
ped	Brassica / Forb	Mustard (MU)	8	12							
2 S	ica /	Forage Turnip (FT)	5	10							
she	ass	Phacelia (PH)	8	12							
(Nic	B	Rapeseed (RS)	6	12	6	0.50	3.0	5%	0.15	0.9	2%
2		Canadian Spring Pea (SP)	60	90	60						
L &		Red Clover (RC)	10	12							
, er	egume	Crimson Clover (CC)	15	25	15				0.35	5.3	10%
Niche 1	Legi	Austrian Winter Pea (WP)	50	75	50				0.35	17.5	33%
_	_	Woolypod Vetch (WV)	20	30							
		Hairy Vetch (HV)	20	30							
	Grass	Tall Fescue (TF)	20	25							
9	0 C	Orchardgrass (OG)	12	16							
Niche	ы	Alfalfa (A)	20	25							
ž	Legume	Red Clover (RC)	10	12							
	Le	White clover (WC)	5	10							
					Totals	1.00	58.0	100%	1.30	53.4	100%

This illustrates using FBR method and our mix seeding rate worksheets to compute seeding rates for two mixes.

Example Mix 1 is a biculture of rye (RY) and rapeseed (RS).

Example Mix 2 is a six-way poly-culture of spring oat (SO), rye (RY), forage radish (FR), rapeseed (RS), crimson clover (CC), and Austrian winter pea (WP).

Drill rates were used as the chosen base rate for each species in both mixes (see Column C).

Fraction-of-base-rate (FBR) values (see Columns D1 and E1) for all species were selected first, using approach explained in Figure 9.5 (and in narrative text of this chapter).

Seeding rates (Columns E1 and E2) for each species were then computed by multiplying chosen base rates x FBR.

Finally, % of mix by weight values (Columns F1 and F2) were computed using seeding rate values.

#### Figure 9.7: Selecting Fraction of Base Rate (FBR) for Setting Seeding Rates in Mixes: Six Basic Steps

#### 1. Visualize the stand

Visualize the cover crop in the field. What fraction or percentage of the stand does each functional group (or individual species) represent? Use these values as a starting point for fraction of base rate (FBR).

#### 2. Express FBR as a decimal

Convert your initial FBR values to decimal form. For example: ½ or 50% = 0.50; ¾ or 75% = 0.75; etc.

#### 3. Consider functional group competitiveness

**Grasses:** Planted under optimal conditions, grasses tend to be strong competitors. If your goal is a balanced mix of all functional groups, consider aiming for a total FBR for grasses in the **0.25 to 0.50** range. If there are multiple grasses in the mix, divide the grass FBR between those grass species.

**Brassicas:** Planted under optimal conditions, brassicas tend to be strong competitors. If your goal is a balanced mix of all functional groups, consider aiming for total FBR for brassicas in the **0.25 to 0.50** range. If there are multiple brassicas in the mix, divide the brassica FBR between those brassica species.

**Legumes:** Even when planted under optimal conditions, legumes tend to be weak competitors. If your goal is a balanced mix of all functional groups, consider aiming for total FBR for legumes in the **0.67 to 1.00** range. If there are multiple legumes in the mix, divide the legume FBR between those legume species.

#### 4. Consider species competitiveness

Keep in mind that some species are especially strong competitors when planted under optimal conditions. For example, if your goal is a balanced mix of species/functional groups, be cautious about exceeding the following rates:

• Sorghum-sudangrass 15 lb/ac; oats 30 lb/ac; cereal rye 40 lb/ac; forage radish 2.5 lb/ac; rapeseed 2 lb/ac.

#### 5. Consider other mix- and site-specific factors

Consider other relevant questions, such as:

- How will my planting date, soil fertility levels, etc. influence the competitiveness of various species in the mix?
- If one or more components of the mix will winterkill, is there adequate FBR for the overwintering species to fulfill their spring function?

#### 6. Consider total FBR for the overall mix

Add up FBR values for all species in the mix. Total FBR for the overall mix should be in the range of 1.00, although values as low as 0.75 or as high as 2.00 to 3.00 could be appropriate depending on the situation. If total FBR for the mix is not consistent with your goals, go back and adjust FBR for individual species accordingly.

#### Figure 9.8: Learning List of 40 Cover Crop Mixes: Organization & Definition of Terms

Organization:	Definitions for functional groups:						
Mixes are grouped by seasonal niche into five tables.	G = Grass B = Brassica						
Within each table, mixes are listed in approximate	F = Forb L = Legume						
order of planting (i.e., fall-seeded mixes that must be	Definitions for C:N ratio of mature residue:						
planted earliest are listed first; mixes that may be planted latest are last, etc.) <u>Definitions for timing of seeding:</u> DBFF = Days before first freeze (in fall) DAFF = Days after first freeze (in fall) DBLF = Days before last freeze (in spring) DALF = Days after last freeze (in fall)	Low = C:N ratio below 20:1 Mid = C:N ratio in range of 20:1 to 30:1 High = C:N ratio above 30:1 Definitions for relative seeding rates						
				Light = total FBR for mix around 0.50			
				Moderate = total FBR for mix around 1.00			
					Heavy = total FBR for mix around 1.50		

Mix ID	Niche(s) <sup>+</sup>		s)†	Mix Name	Number of Species	Functional Groups <sup>‡</sup>
Fall 01	3	2		Sudex/Radish/Sunnhemp Winterkill Mix	3	GBL
Fall 02	3	2		Sudex/Radish Winterkill Mix	2	G B
Fall 03	3	2	1	Very High Diversity Late Summer Mix	9	GBFL
Fall 04	2			Fall-seeded Spring Oat/Spring Pea Winterkill Mix	2	GL
Fall 05	2	1		Very High Diversity Early Fall Mix	9	GBFL
Fall 06	2			Oat/Radish Winterkill Mix	2	G B
Fall 07	2	1		Crimson Clover with Spring Oat Nurse	2	GL
Fall 08	2	1		Rye/Radish Subsoiler & N-Scavenger Mix	2	G B
Fall 09	2	1		Two-season All Grass/Brassica Mix	4	G B
Fall 10	2	1		Early Fall All Grass Multi-Cut Forage Mix	3	G
Fall 11	2	1		Early Fall Oat/Ryegrass/Clover Forage Mix	3	GL
Fall 12	2	1		Early Fall Brassica Mix with Barley/Pea	4	GBL
Fall 13	2	1		Early Fall All Brassica Mix	3	В
Fall 14	2	1		Early Fall N-scavenge/Spring N-Fix Mix	4	GBL
Fall 15	2	1		Triticale/Radish/Crimson Mix	3	GBL
Fall 16	1			High Biomass Barley/Crimson Clover Mix	2	GL
Fall 17	1			Wheat/Rapeseed/Winter Pea Mix	3	G BL
Fall 18	1			Rye/Rapeseed/Legume Mix	4	GBL
Fall 19	1			Mid Fall High Diversity Mix	7	GBL
Fall 20	1			Rye/Vetch Mix	2	GL
Summer 01	4			Foxtail Millet/Soybean N-Fixer	2	GL
Summer 02	4			All-legume Summer N-Fixer	3	L
Summer 03	3	or	4	Low-cost, High-diversity Short Summer Mix	6	GFL
Summer 04	3	or	4	Pearl Millet/Cowpea Big Biomass Mix	2	GL
Summer 05	3	or	4	Sudex/Sunnhemp Tall Summer Cover	2	GL
Summer 06	3	or	4	Sudex/Sunflower Low-cost Tall Summer Mix	2	G F
Summer 07	4			Short Three-Way Summer Mix	3	GFL
Summer 08	3	or	4	Tall Three-Way Summer Mix	3	GFL
Summer 09	3	or	4	High-diversity Summer Forage & Biomass Mix	6	GFL
Summer 10	3	or	4	Summer Grass & Buckwheat Forage & Biomass Mix	3	G F
Spring 01	5			Spring-seeded Spring Oat/Spring Pea	2	GL
Spring 02	5			Spring-seeded Winter Rye/Winter Pea	2	GL
Spring 03	5			Low-cost Spring Oat/Rapeseed/Pea	3	GBL
Spring 04	5			High-diversity Spring N-Fix Mix	6	GBL
Spring 05	5			High-diversity Spring Flower Mix	7	GBFL
Perennial 01	3	6		Fall-seeded Red Clover with Sudex Nurse	2	GL
Perennial 02	2	6		High-quality Mixed Hay with Spring Oat Nurse	4	GL
Perennial 03	6			Fescue/White Clover Living Mulch & Mowing Mix	2	GL
Perennial 04	1	6		Fescue with Wheat Nurse	2	G
Perennial 05	5	6		Spring Sweetclover with Spring Oat Nurse	2	GL

#### Figure 9.9: Index to Learning List of 40 Cover Crop Mixes

 $^{\rm t} See$  Chapter 7 for seasonal niche definitions & considerations.

<sup>+</sup>Functional groups: G = Grass, B = Brassica, F = Forb, L = Legume.

		Figure 9.	10:	Fall	-Seede	d Cove	r Crop Mix Examples (Seasonal Niches 1 & 2)
Timing of seeding	Mix ID	Species         of 5         lb/ac         Fraction         % of           5         in         of base         mix by		% of	Description & Notes		
		Sorghum-sudangrass (SX	G	15.5	0.44	55%	LATE-SUMMER/EARLY-FALL BALANCED THREE-WAY MIX; 100% WINTERKILL;
		Forage radish (FR)	в	2.5	0.31	9%	EMPHASIS: N-SCAVENGE, BIODRILL, BIOMASS. Mix gives all three functional
OBFF	Fall	Sunnhemp (SH)	L	10	0.50	36%	groups, explosive fall growth potential, and complete winterkill. This overall seeding rate (fraction of base rate 1.25) is moderate to heavy, suitable for
60 [	Mix		tals:	28	1.25	100%	strong cover or possible grazing. High soil N will favor SX, FR, biomass; low soil
90 to 60 DBFF	01	Expected C:N ratio of mature Name: "Sudex/Radish/Sunnl					N will favor SH. If grazed, note SX prussic acid concerns. SX & SH die at first freeze; FR dies mid-winter in most of VA. Expect modest spring residue and N retention – seed next crop early! Inoculate SH seed to optimize N fixation. Options: replace SX with pearl millet; replace SH with cowpea.
		Sorghum-sudangrass (SX	G	10	0.29	71%	LATE-SUMMER/EARLY-FALL GRASS/BRASSICA MIX; 100% WINTERKILL;
SFF		Forage radish (FR)	в	4	0.50	29%	EMPHASIS: N-SCAVENGE, BIODRILL. Mix gives fast early-fall cover, N- scavenging, subsoiling, then total winterkill. Light to moderate overall seeding
90 to 45 DBFF	Fall Mix	Seasonal niche: 2+4 To	tals:	14	0.79	100%	rate (fraction of base rate 0.79) for larger FR tubers, lower cost. Rate ratio
to 4		Expected C:N ratio of mature	resid	lue: Lov	v to mid		favors FR over SX. Ample soil N and early planting are key. SX dies at first
90	Name: "Sudex/Radish Winterkill Mix"			freeze, FR dies mid-winter in most of VA. Expect low residue and fast N release in spring – seed next crop early! Options: replace SX with pearl millet; increase			
							SX for more residue.
		Sorghum-sudangrass (SX	)	5	0.14	10%	LATE-SUMMER/EARLY-FALL NINE-WAY MIX; PARTIAL WINTERKILL; EMPHASIS:
		Spring oat (SO)	G	12	0.15	24%	BALANCED DIVERSITY, BIOMASS/FORAGE, BIODRILL, N-SCAVENGE & FIX. Mix
		Rye (RY)		17	0.15	33%	fills three seasonal niches and many functions with one seeding. Compromise
		Black oil sunflower (SF)	F	1	0.20	2%	approach – some species will be seeded outside optimum dates. Earlier planting in recommended window favors summer species, later favors winter
3FF		Forage radish (FR)	в	1	0.13	2%	species. SX, SF, SH give late-summer biomass, then die in first freezes. SO and
5 DE	Fall	Rapeseed (RS)	Б	1	0.17	2%	FR give fast fall growth, then die mid-winter in most of VA. Four remaining
to 45 DBFF	Mix 03	Sunnhemp (SH)		5	0.25	10%	species overwinter and provide spring biomass, N scavenging, bio-drilling, N fixation, and showy CC and RS blooms (note: RS may be hard to spray-kill in late
85		Crimson clover (CC)	L	4	0.27	8%	spring). This overall seeding rate (fraction of base rate 1.70) is heavy to very
		Hairy vetch (HV)		5	0.25	10%	heavy, suitable for high-performance grazing or cover. Winter-killed species will disappear, however, so final rate of remaining overwintering species (fraction
		Seasonal niche: 1+2+4 To	tals:	51	1.70	100%	of base rate 0.84) is light to moderate. Inoculate legume seed to optimize N
		Expected C:N ratio of mature	resid	lue: Mi	d		fixation. Options: adjust rates to favor one or more functions; remove one or
		Name: "Very High Diversity I	ate S	ummer	Mix"		more species.
		Spring Oat (SO)	G	40	0.50	50%	EARLY-FALL BALANCED GRASS/LEGUME MIX; 100% WINTERKILL; EMPHASIS:
		Canadian spring pea (SP)	L	40	0.67	50%	N-SCAVENGE & FIX, BIOMASS. Frost-hardy mix likely to winterkill in most of VA. Early seeding and ample biomass are key to winterkill. This overall seeding
BFF	Fall	Seasonal niche: 2 To	tals:	80	1.17	100%	rate (fraction of base rate 1.17) is moderate to heavy, suitable for strong cover
80 to 40 DBFF		Expected C:N ratio of mature	resid	lue: Lov	v		crop or possible grazing. Ratios give balance of SO & SP functions. Inoculate
) to	04	Name: "Fall-seeded Spring C	at/Sp	ring Pe	a Winterk	ill Mix"	legume to optimize N fixation. Good biomass, N fixation, rich forage are possible by late fall. After mid-winter freeze-kill, residue melts away & N
8(							releases fast – plant back in early spring or modify mix to include winter-hardy
							grass. Options: adjust rates to favor either SO or SP. This mix is good option for
							spring seeding (see Niche 5).

		Figu	ıre	9.10	(contin	ued):	Fall-Seeded Cover Crop Mix Examples
ef B	Mix		•	S	eeding r	rate	
Timing of seeding	ID	Species	Group	lb/ac in mix	Fraction of base rate	% of mix by weight	Description & Notes
		Spring oat (SO)		10	0.13	20%	
		Triticale (TR)	G	10	0.09	20%	EARLY FALL BALANCED VERY HIGH DIVERSITY MIX; PARTIAL WINTERKILL;
		Rye (RY)		10	0.09	20%	EMPHASIS: N SCAVENGE; BIODRILL; BIOMASS; N-FIX; FLOWERS. Two-season
		Forage radish (FR)		1	0.13	2%	diversity with multiple species from each functional group. With early seeding and ample fertility, SO, FR, PH give fast fall growth, then winterkill in most of
Ħ		Rapeseed (RS)	В	1	0.13	2%	VA. Remaining six species are winter-hardy, providing balanced spring stand
80 to 40 DBFF	Fall	Phacelia (PH)	F	1	0.17	2%	with biomass, biodrilling, N scavenging & fixation, residues with mid C:N ratio,
0 4(	Mix 05	Crimson clover (CC)		3	0.20	6%	plus RS and legume blooms (note: RS can be hard to spray-kill in late spring). This overall seeding rate (fraction of base rate 1.32) is moderate to heavy,
80 t	05	Austrian winter pea (WP)	L	10	0.20	20%	typical of forage or high-performance cover. Winter-killed species will likely
		Hairy vetch (HV)	-	4	0.20	8%	disappear, however, so final rate of remaining spring species (fraction of base
		Seasonal niche: 1+2 Tota	ale	50	1.32	100%	rate 0.91) is light to moderate. Inoculate legume seed to optimize N fixation. Options: adjust rates to favor one or more functions; replace TR or RY with
						10070	barley or wheat; remove one or more species.
	Expected C:N ratio of mature residue: Mid Name: "Very High Diversity Early Fall Mix"						
		Spring Oat (SO)	G	30	0.38	91%	EARLY-FALL BALANCED GRASS/BRASSICA MIX; 100% WINTERKILL; EMPHASIS:
BFF		Forage radish (FR)	В	3	0.38	9%	N-SCAVENGE; BIODRILL. Popular mix with fast early-fall biomass, subsoiling,
80 to 35 DBFF	Fall Mix			33	0.76	100%	grazing potential, and winterkill in most of VA. Light to moderate overall seeding rate (fraction of base rate 0.76) for larger FR tubers, lower cost. Ample
to 3	06					10070	soil N and early planting are key. Expect low residue and quick N release in
80		Expected C:N ratio of mature Name: "Oat/Radish Winterkill			v to mia		early spring – plant back promptly. Options: increase SO rate for more residue.
		·				a=0(	This mix also found in Chapter 2 "Top 20" list, but with higher seeding rate.
		Spring oat (SO)	G	28	0.35	65%	EARLY-FALL WINTERHARDY LEGUME & NURSE; PARTIAL WINTERKILL; EMPHASIS: N FIX; FLOWERS. SO nurse crop gives fall cover, weed suppression,
		Crimson clover (CC)	L	15	1.00	35%	protection to legume seedlings. SO winterkills in most of VA, leaving
75 to 35 DBFF	Fall	Seasonal niche: 1+2 Tota	als:	43	1.35	100%	monoculture spring CC with high N fixation potential, spring blooms, low C:N
35 C	Mix	Expected C:N ratio of mature r					residues. If this light rate of SO does not fully winterkill, core spring N-fixing function can still be fulfilled. CC reaches maximum biomass and N fixation
to	07	Name: "Crimson Clover with S	orin	g Oat N	lurse"		earlier than other fall-seeded legume choices. This overall seeding rate (fraction
75							of base rate 1.35) is moderate to heavy, typical of forage or high-performance cover. SO will likely winter-kill, so final rate of remaining CC (fraction of base
							rate 1.00) is in fact moderate. Inoculate CC seed to optimize N fixation.
							Options: replace CC with winter pea or hairy vetch.
		Rye (RY)	G	84	0.76	50%	EARLY-FALL GRASS/BRASSICA MIX; PARTIAL WINTERKILL; EMPHASIS: N-
÷		Forage radish (FR)	В	4	0.50	50%	SCAVENGE, BIODRILL, BIOMASS. Repeated from Chapter 2 "Top 20" list, this mix has balance of fall brassica and spring grass function. With early seeding &
to 35 DBFF	Fall	Seasonal niche: 1+2 Tota	als:	88	1.26	100%	ample fertility, FR gives fast fall growth, biodrilling, grazing option, and
0 35	Mix	Expected C:N ratio of mature i	esia	lue: Hig	h		winterkill in most of VA. After FR dies, RY gives winter cover, N retention,
75 t	08	Mix name: "Rye/Radish Subso	iler a	& N-sca	venger M	lix"	spring biomass. This overall seeding rate (fraction of base rate 1.26) is moderate to heavy, suitable for strong cover crop or possible grazing. FR will
							die out, however, so rate of overwintering RY is light to moderate (fraction of
							base rate 0.76). Options: replace RY with other small grain.
		Spring oat (SO)	G	32	0.40	42%	EARLY-FALL GRASS/BRASSICA MIX; PARTIAL WINTERKILL; EMPHASIS: N- SCAVENGE; BIODRILL; BIOMASS. Mix gives balance of fall and spring grass and
ш		Barley (BA)	-	40	0.40	53%	brassica function. Seed early with good fertility for fall biomass and N uptake
75 to 35 DBFF	Fall	Forage Radish (FR)	в	2	0.25	3%	from all species, biodrilling from brassicas. SO & FR will freeze-kill by mid-
35	Mix	Rapeseed (RS)	5	2	0.33	3%	winter in most of VA. BA & RS are winter-hardy, give spring biomass, N retention, plus RS blooms (note: RS can be hard to spray-kill in late spring). This
'5 to	09	Seasonal niche: 1+2 Tota	als:	76	1.38	100%	overall seeding rate (fraction of base rate 1.38) is moderate to heavy, suitable
		Expected C:N ratio of mature r	esia	lue: Hig	h		for grazing or strong cover crop. SO & FR will die out, however, so rate of
		Mix name: "Two-season All Gr	ass/	'Brassic	a Mix"		remaining species (fraction of base rate 0.73) is light to moderate. Options: replace BA with other small grain.
							replace of their other shing Brann

		Fi	gure	9.10	(contin	ued):	Fall-Seeded Cover Crop Mix Examples
of g	Mix		_	S	eeding ı	rate	
Timing of seeding	ID	Species	Group		lb/ac Fraction		Description & Notes
Tir			q	in mix	of base rate	mix by weight	
		Spring oat (SO)		33	0.41	33%	EARLY-FALL ALL GRASS MIX; PARTIAL WINTERKILL. EMPHASIS: MULTI-
					-		HARVEST FORAGE, VERY HIGH BIOMASS, N-SCAVENING. This mix makes fine
		Annual ryegrass (AR)	G	22	1.47	22%	N-scavenging cover, but at this very heavy seeding rate might be used as multi-
BFF		Triticale (TR)		45	0.41	45%	cut, top-quality forage. If seed early with high soil N, SO gives fast fall growth &
5 D	Fall Mix	Seasonal niche: 1+2 Te	otals:	100 2.29		100%	rich feed, then winterkills in most of VA. With adequate fertility, AR & TR give up to two spring harvests of high-quality forage. This overall seeding rate
65 to 35 DBFF		Expected C:N ratio of matur Mix name: "Early Fall All Gr		-		lix"	(fraction of base rate 2.29) is very heavy, suitable for high-priority forage or high biomass/weed suppressive cover crop. SO will likely die out, but rate of overwintering AR & TR is still very heavy. Caution: AR is weed concern for some farmers and situations. Options: reduce seeding rate but retain ratios to cut cost yet maintain functions.
		Spring oat (SO) G 36 0.					EARLY-FALL GRASS/LEGUME MIX; PARTIAL WINTERKILL; EMPHASIS: FORAGE,
		Annual ryegrass (AR)	G	12	0.80	20%	VERY HIGH BIOMASS, N SCAVENGE & FIX; FLOWERS. This mix makes fine
			L	12	0.80	20%	cover, but at this rate is primarily high-quality forage. If seed early with good fertility, SO gives fast fall growth & rich forage, then winterkills in most of VA.
BFF		Crimson clover (CC)					AR & CC are winter-hardy, well matched in height & timing. AR & CC have high
5 DI	Fall     Seasonal niche: 1+2       Mix     Totals:		60	2.05	100%	spring yield potential, showy CC blooms, high forage quality for grazing or	
65 to 35 DBFF	11	Expected C:N ratio of matur Mix name: "Early Fall Oat/R				e Mix"	chopping, and mid C:N residues. This overall seeding rate (fraction of base rate 2.05) is very heavy, suitable for forage production or high-biomass cover. SO will likely die out, but remaining rate of overwintering AR & CC is still very heavy. Inoculate CC to optimize N fixation. Caution: AR is weed concern for some farmers and situations. Options: reduce overall seeding rate, but retain ratios.
		Barley (BA)	G	30	0.30	60%	EARLY-FALL DIVERSE MIX WITH BRASSICA FOCUS; PARTIAL WINTERKILL;
		Forage radish (FR)		3	0.38	6%	EMPHASIS: BIODRILL; N SCAVENGE; FLOWERS; BIOMASS; LOW COST. If seed
			В				early with ample soil N, FR & RS give fast fall growth, biodrilling, N scavenging.
3FF		Rapeseed (RS)		3	0.50	6%	FR winterkills in most of VA. Remaining species are winter-hardy, give balanced spring stand with biodrilling, N scavenging, some N fixation, mid-C:N residues,
80 to 30 DBFF		Austrian winter pea (WI	P) L	14	0.28	2%	RS & WP blooms (note: RS can be hard to spray-kill in late spring). Relatively
03	Mix 12	Seasonal niche: 1+2 Te	otals:	50	1.46	100%	cheap BA & RS help reduce overall seed costs. This overall seeding rate
80 t	12	Expected C:N ratio of matur	e resia	lue: Mi	d		(fraction of base rate 1.46) is heavy, typical of strong cover crop or possible
		Name: "Early Fall Brassica N	1ix wi	th Barle	y/Pea″		forage. FR will likely die out, however, so remaining rate of overwintering
							species (fraction of base rate 1.08) is in fact moderate. Inoculate WP to optimize N fixation. Options: replace B with wheat or triticale or WP with
							crimson clover.
		Forage radish (FR)		2	0.25	25%	EARLY-FALL ALL-BRASSICA MIX; PARTIAL WINTERKILL; EMPHASIS: BIODRILL, N
		Mustard (MU)	в	2	0.25	25%	SCAVENGE, BIOMASS. Brassica-only mix offers change from typical VA winter cover crop grass and legume species. If seeded early with ample soil N and
		Rapeseed (RS)		4	0.67	50%	sulfur (S), expect big fall biomass, biodrilling. FR & MU are likely to winterkill in
80 to 30 DBFF			otals:		1.17	100%	most of VA. Winter-hardy RS gives N retention, moderate biomass, showy
30 L	Mix					100/0	flowers in spring (note: RS can be hard to spray-kill in late spring). This overall
to	13	Expected C:N ratio of matur					seeding rate (fraction of base rate 1.17) is moderate to heavy, suitable for strong cover crop. FR & MU will likely die out, however, so rate of
80		Mix name: "Early Fall All Bro	issica	IVIIX			overwintering RS is light to moderate (fraction of base rate 0.67). This mix a
							possible substitute for soil fumigant if managed for that purpose (mowed &
							tilled in just ahead of cash crop). Options: adjust ratios to favor more or less fall or spring function.

		Figu	ıre	9.10	(contir	nued):	Fall-Seeded Cover Crop Mix Examples
of Jg	Mix		9		eeding r		
Timing of seeding	ID	Species	Group	lb/a c in	Fraction of base	% of mix by	Description & Notes
Ξ s			5	mix	rate	weight	
		Spring oat (SO)	G	20	0.25	45%	EARLY-FALL MULTI-FUNCTION MIX; PARTIAL WINTERKILL; EMPHASIS: FALL N-
		Forage radish (FR)	в	2	0.25	5%	SCAVENGE & BIODRILL; SPRING N FIX & FLOWERS. Mix with distinct two- season functionality. If seeded early with good fertility, SO & FR give fall cover, N
ΕF		Crimson clover (CC)		12	0.80	27%	uptake, FR biodrilling, then winterkill in most of VA. CC & WP are both winter-
0 DE	Fall Mix	Austrian winter pea (WP)	L	10	0.20	23%	hardy, provide pure stand of spring legume with strong N fixation potential, blooms, fast N release, and short-lived low-C:N residue. This overall seeding rate
70 to 30 DBFF	14	Seasonal niche: 1+2 Tota	als:	44	1.50	100%	(fraction of base rate 1.50) is very heavy, suitable for high-priority forage or
70		Expected C:N ratio of mature i	resid	ue: Lo	w		cover crop. SO and FR will likely die out, however, so remaining rate of
		Mix name: "Fall N-Scavenge/S					overwintering CC & WP (fraction of base rate 1.00) is moderate. Inoculate legumes to optimize N fixation. Options: replace CC with vetch; add winter-hardy
					-		grass for more spring residue.
		Triticale (TR)	G	33	0.30	81%	EARLY-FALL THREE-WAY MIX; PARTIAL WINTERKILL; EMPHASIS: FALL BIODRILL;
瞧		Forage radish (FR)	В	3	0.38	7%	SPRING N-SCAVENGE & FIX WITH FLOWERS. If seeded early with ample soil N, FR gives fast fall growth & biodrilling prior to winterkill in most of VA. TR & CC
DBI	Fall	Crimson clover (CC)	L	5	0.33	12%	are winter-hardy, give balanced spring grass/legume stand, good cover, showy
70 to 30 DBFF	Mix 15	Seasonal niche: 1+2 Tota	als:	41	1.01	100%	CC blooms, mid-C:N residues. This overall seeding rate (fraction of base rate 1.01) is moderate, suitable for typical cover crop. FR will likely die out, so
70 1	10	Expected C:N ratio of mature i	resid	lue: Mi	d		remaining rate of overwintering TR & CC is light to moderate (fraction of base
		Name: "Triticale/Radish/Crims	son I	Mix"			rate 0.63) – expect modest spring biomass. Inoculate CC to optimize N fixation.
		Barley (BA)	G	72	0.72	83%	Option: increase seeding rates; replace TR with barley or wheat. MID-FALL WINTER-HARDY GRASS/LEGUME MIX; EMPHASIS: HIGH BIOMASS;
		Crimson clover (CC)	L	15	1.00	17%	FORAGE; N SCAVENGE & FIX; FLOWERS. Classic winter-hardy Virginia cover crop
<u>н</u>		Seasonal niche: 1 Tota		87	1.72	100%	combination (also found in Chapter 2 "Top 20" list, but at a lower seeding rate). May be planted mid-fall, but does best planted earlier! CC & BA are well
DBF	Fall	Expected C:N ratio of mature i				100/0	matched on height, timing of seeding and maturity. This overall seeding rate
70 to 20 DBFF	Mix 16	Name: "High Biomass Barley/					(fraction of base rate 1.72) is heavy to very heavy, suitable for forage or high-
70 t	10						performance cover. Although mix includes full rate of legume, strong grass component moderates N release potential, enhances biomass-related functions
							(erosion & weed control, forage, etc.). This mix will reach maximum biomass
							and N fixation earlier than rye/vetch. Inoculate CC to optimize N fixation. Options: replace CC with winter pea; replace BA with other small grain.
		Wheat (WH)	G	30	0.25	58%	MID-FALL BALANCED THREE-WAY WINTERHARDY MIX; EMPHASIS: N-
		Rapeseed (RS)	в	2	0.33	4%	SCAVENGE & FIX; BIODRILL; BIOMASS; LOW COST. Can be planted later than most fall mixes, but does best seeded earlier! Winter-hardy mix with balance of
BFF	<b>F</b> - 11	Austrian winter pea (WP)	L	20	0.40	38%	three functional groups, mix of N-scavenging and fixation, plus biodrilling from
20 D	Fall Mix	Seasonal niche: 1 Tota		52	0.98	100%	RS. Expect mid-C:N ratio residues at maximum biomass in spring. Species
60 to 20 DBFI	17	Expected C:N ratio of mature i	resid	ue: Mi	d		selected for relatively low cost and for farmers who prefer to avoid rye and vetch. RS gives showy blooms in late spring, but can also be hard to spray-kill at
9		Name: Wheat/Rapeseed/Pea					that time – caution. This overall seeding rate (fraction of base rate 0.98) is
							moderate, suitable for average cover crop. Good fertility needed for strong biomass. Inoculate WP to optimize N fixation. Option: replace W with triticale.
		Rye (RY)	G	15	0.14	36%	MID-FALL WINTERHARDY N-FIX MIX WITH DIVERSITY; EMPHASIS: SPRING N-
		Rapeseed (RS)	в	1	0.17	2%	FIX; BIODRILL; BIOMASS; LOW COST. Can be planted later than most fall mixes, but does best seeded earlier! Winter-hardy mix with full rate of legumes and
뱐		Austrian winter pea (WP)		10	0.20	24%	modest rates of grass and brassica. RY and RS give improved cover, biodrilling,
60 to 20 DBFF	Fall	Hairy vetch (HV)	L	16	0.80	38%	trellis system for legumes to climb in spring. RS gives showy blooms in late
to 2(	Mix 18	Seasonal niche: 1 Tota	als:	42	1.31	100%	spring, but can also be hard to spray-kill at that time – caution. WP and HV are latest fall-seeded legume options; to achieve maximum N fixation benefits, must
.09		Expected C:N ratio of matu					be allowed to grow into late spring. This overall seeding rate (fraction of base
1		Name: Rye/Rapeseed/Legume					rate 1.31) is moderate to heavy, suitable for strong N-fixing cover crop or possible grazing. Inoculate legumes to optimize N fixation. Option: increase R
							and RS rate for more emphasis on those functions, slower spring N release.

			Figure	9.10	(contir	nued):	Fall-Seeded Cover Crop Mix Examples
Timing of seeding	Mix ID	Species			eeding r Fraction of base rate		Description & Notes
		Barley (BA) Wheat (WH) Triticale (TR)	G	10 10 10	0.10 0.08 0.09	19% 19% 19%	MID-FALL BALANCED HIGH-DIVERSITY WINTERHARDY MIX; EMPHASIS: N SCAVENGE & FIX; BIOMASS; FLOWERS; BIODRILL. All winter-hardy mix with
70 to 15 DBFF	Fall Mix 19	Rapeseed (RS) Crimson clover (CC) Austrian winter pea (\ Hairy vetch (HV)	, 	1.5 4 12.5 5	0.25 0.27 0.25 0.25	3% 8% 24% 9%	functional diversity & redundancy. May be planted mid-fall, but does best if planted earlier! Ratios selected for balance of fall N-scavenging and spring N- fixation functions with mid C:N ratio residues at maximum biomass. This overall seeding rate (fraction of base rate 1.29) is moderate to heavy, suitable for strong cover crop or possible forage. RS & legumes give flowers in late spring (note: RS
		, , ,		<b>53</b> due: M	1.29	100%	can be hard to spray-kill in late spring). Options: drop one or more species.
		Rye (RY) Hairy vetch (HV)	G	84 18	0.76 0.90	82% 18%	LATE-FALL WINTER-HARDY GRASS/LEGUME MIX; EMPHASIS: HIGH BIOMASS; FORAGE; N FIX & SCAVENGE; ROLLING. Classic winter-hardy Virginia cover crop combination (also found in Chapter 2 "Top 20" list, but at a lower seeding rate).
70 to 10 DBFF	Fall Mix 20	Seasonal niche: 1 Expected C:N ratio of r Name: Rye/Vetch Mix	<b>Totals</b> mature		<b>1.66</b> e: Mid	100%	Can be planted later than any other fall grass/legume mix, but does best planted early! RY and HV are well matched on timing of seeding and maturity; tall RY provides trellis for HV to climb. This overall seeding rate (fraction of base rate 1.66) is heavy to very heavy, suitable for forage or high-performance cover. Although mix includes almost full rate of legume, strong grass component moderates N release potential, enhances biomass-related functions (erosion & weed control, forage, etc.). Good candidate for rolling at time of maximum biomass (HV flowering). Inoculate HV to optimize N fixation. Options: reduce RY rate for faster N release to next crop; replace HV with winter pea.

		Figure 9	.11:.	Su	ımm	er-See	ded Co	over Crop Mix Examples (Seasonal Niches 3 & 4)
Timing of seeding	Mix ID	Species	o cap	5		eeding rate Fraction % of of base mix by rate weight		Description & Notes
		Foxtail millet (FM)	(	G	5	0.25	8%	EARLY- TO MID-SUMMER GRASS/LEGUME MIX; EMPHASIS: N-FIXATION;
<u>н</u>		Forage soybean (FS)		L	60	1.00	92%	SHORT HEIGHT; EASY TO MOW-KILL; BIOMASS. Simple, short-statured summer mix with strong legume component; similar mix found in Chapter 2 "Top 20" list.
DBI	Mix 01	Seasonal niche: 4	Total	s:	65	1.25	100%	This overall seeding rate (fraction of base rate 1.25) is moderate to heavy and
30 DALF to 70 DBFF	Summer M		pected C:N ratio of mature residue: Low ix name: "Foxtail Millet-Soybean N-Fixer"					includes full rate (fraction of base rate 1.00) of legume, suitable for good N-fixing cover crop. Best for early- to mid-summer seeding (Niche 4). Poor candidate for Niche 3 frost kill – residues and fixed N will melt away over winter. These species not expected to regrow if mow or graze – an advantage for some purposes. Less drought-tolerant, less biomass potential than some other summer choices. Caution: FM goes to seed relatively fast. Inoculate FS seed to optimize N fixation. Options: replace FM with Japanese or browntop millet; replace FS with cowpeas.
		Forage soybean (FS)			12	0.20	21%	ALL-LEGUME/N-FIXING SUMMER MIX; BIODRILL; BIOMASS. Pure legume
DBFF	02	Cowpea (CP)		L	40	0.80	71%	summer mix – mainly CP plus modest levels of FS and SH for species diversity and functional redundancy. This overall seeding rate (fraction of base rate 1.20)
20	Mix	Sunnhemp (SH)			4	0.20	8%	is moderate, suitable for typical N-fixing cover crop. Inoculate seed to optimize N
LF to	mer	Seasonal niche: 4	Total	s:	56	1.20	100%	fixation. FS & CP are short-statured; SH grows tall. High potential forage quality. Expect weak or no regrowth if mow or graze – an advantage for some purposes.
30 DALF to 70 DBFF	Sum	Expected C:N ratio of ma Mix name: "All-legume N			e: Lov	V		Best for early- to mid-summer seeding (Niche 4). Not good for Niche 3 late- summer seeding/frost kill – FS and CP residues and N melt away quick over winter. Options: adjust ratios and/or rates; drop FS or SH from mix.

		Fig	ure 9.	11 (c	ontinue	ed): S	ummer-Seeded Cover Crop Mix Examples				
of B	Mix			S	eeding r	rate					
Timing of seeding	ID	Species	Group	lb/a c in mix	Fraction of base rate	% of mix by weight	Description & Notes				
		Pearl millet (PM)		2	0.10	8%	DIVERSE SUMMER GRASS/FORB/LEGUME MIX; EMPHASIS: LOW-COST; LOW to				
		Foxtail millet (FM)	G	2	0.10	8%	MID HEIGHT; N SCAVENGE & FIX; BIODRILL; FLOWERS. Short-statured diverse mix, but with high proportion of inexpensive SF to keep costs low. This overall				
		Buckwheat (BW)		6	0.10	25%	seeding rate (fraction of base rate 1.10) is moderate, suitable when priority is				
BFF	33	Black oil sunflower (SF	) F	3	0.60	13%	diverse cover at moderate cost. Inoculate legume seed to optimize N fixation.				
30 DALF to 70 DBFF	Mix 03	Forage soybean (FS)		6	0.10	25%	BW grows and goes to flower quickly, gives pollinator-friendly blooms (caution if BW reseeding is a concern). FM also goes to seed relatively fast. FM is shallow-				
\$		Cowpea (CP)	L	5	0.10	21%	rooted with lower drought-tolerance, less biomass than some other summer				
DALF	immer	Seasonal niche: 4 or 3	Totals	24	1.10	100%	grasses. SF and CP are deep-rooted. When mixed with these shorter companions, SF is expected to grow shorter. SF provides showy blooms. Choose				
301	Sui	Expected C:N ratio of mat Mix name: "Low-cost, Hig	ire resi	due: Mi	d		dwarf PM to keep mix short. Moderate forage potential. Except for PM, most of mix not expected to regrow well after mow or graze – an advantage for some purposes. Best suited for early- to mid-summer seeding (Niche 4). Possible candidate for Niche 3 frost kill use. Options: adjust ratios and/or rates; drop one or more species; swap in other short grasses like Japanese or browntop millet.				
		Pearl millet (PM)	G	16	0.80	21%	SUMMER GRASS/LEGUME MIX; EMPHASIS: HIGH BIOMASS; FORAGE; MID to				
		Cowpea (CP)	L	60	1.20	79%	TALL HEIGHT; N SCAVENGE & FIX; BIODRILL. Simple mix with balance of grass				
		Seasonal niche: 4 or 3	- Totals		2.00	100%	and legume and high biomass potential. Note: similar mix is found in Chapter 2 "Top 20" list, but includes Sudex in place of PM. Grass in this mix will dominate if				
30 DALF to 60 DBFF	Summer mix 04	Expected C:N ratio of mat Mix name: "Pearl Millet-C	ire resi	due: Mi	d		soil N is high, legume will dominate if soil N is low. This overall seeding rate (fraction of base rate 2.00) is very heavy, as might be used for high-priority forage or cover (e.g., for weed suppression in high-value cropping system, etc.). Good heat and drought tolerance. High forage quality, no prussic acid concern. Expect good PM regrowth if graze or mow. Possible candidate for Niche 3 winterkill use, esp. if lots of PM biomass. Height depends on PM – tall or dwarf cultivars are available. If using a taller PM, use vining CP. Inoculate CP seed to optimize N fixation. Options: replace PM with sorghum-sudangrass; replace CP with soybean if paired with a short PM cultivar. Note: similar mix is found in Chapter 2 "Top 20" list, but includes Sudex in place of PM.				
		Sorghum-sudangrass (	SX) G	25	0.72	71%	SUMMER GRASS/LEGUME MIX; EMPHASIS: BIOMASS; TALL HEIGHT; N				
Ŀ.		Sunnhemp (SH)	L	10	0.50	29%	SCAVENGE & FIX; BIODRILL. Simple, tall mix with emphasis on grass and biomass potential. SX expected to dominate, esp. if soil fertility is high, but also includes				
60 DBFF	Mix 05	Seasonal niche: 4 or 3	Totals	35	1.22	100%	meaningful SH component for N fixation, diversity. This overall seeding rate is				
30 DALF to 60	Summer Mi	Expected C:N ratio of mat Mix name: "Sudex-Sunnhe					<ul> <li>moderate to heavy suitable for strong cover crop or possible grazing. Excelled heat and drought tolerance, deep rooting potential. Good forage potential, SX prussic acid concern. Expect strong SX regrowth after grazing or mowing; much less SH regrowth potential. Top candidate for Niche 3 winterkill use – species at maturity have coarse biomass that benefits from breaking down or winter. Inoculate SH seed to optimize N fixation. Options: replace SX with potential; replace SH with vining cowpea.</li> </ul>				
щ		Sorghum-sudangrass (	SX) G	5	0.14	50%	SUMMER GRASS/FORB MIX; EMPHASIS: LOW-COST; TALL HEIGHT; N				
DBFI	06	Sunflower (SF)	F	5	1.00	50%	SCAVENGE; BIODRILL; BIOMASS; FLOWERS. Simple, tall mix with potential for heat- and drought-tolerant biomass plus deep roots and showy flowers, yet				
60 1	Mix 06	Seasonal niche: 4 or 3	Totals	10	1.14	100%	emphasis on SF keeps cost low. This overall seeding rate is moderate to heavy				
30 DALF to 60 DBFF	5	Expected C:N ratio of mat Mix name: "Sudex-Sunflov		-			(fraction of base rate 1.14), including full rate of SF. No legumes means need ample soil N for good yield. Low to moderate forage value, note SX prussic acid concern. Expect strong SX regrowth, low SF regrowth after grazing or mowing. Good for Niche 3 winterkill use, both species at maturity give coarse residues that break down over winter. Options: replace SX with pearl millet.				

1

		Figur	e 9.1	L1 (co	ontinue	ed): S	ummer-Seeded Cover Crop Mix Examples
of g	Mix			S	eeding ı	rate	
Timing of seeding	Mix ID	Species	Group	lb/a c in mix	Fraction of base rate	% of mix by weight	Description & Notes
		Foxtail millet (FM)	G	4	0.20	9%	SUMMER GRASS/FORB/LEGUME MIX; EMPHASIS: N-FIXATION; LOW HEIGHT;
		Black oil sunflower (SF)	F	1	0.20	2%	<b>BIODRILL; BIOMASS; FLOWERS.</b> Short-statured mix with legume emphasis and modest levels of grass and forb. This overall seeding rate (fraction of base rate
Ë		Cowpea (CP)	L	40	0.80	89%	1.20) is moderate, includes nearly full rate (fraction of base rate 0.80) for CP,
DB	Mix 07	Seasonal niche: 4 To	tals:	45	1.20	100%	suitable for N-fixing cover crop. Best for early- to mid-summer seeding (Niche 4).
30 DALF to 60 DBFF	Jer	Expected C:N ratio of mature Mix name: "Short Three-way	resid				Not good candidate for Niche 3 frost kill – FM and CP residues and N they contain will melt away quick over winter. When mixed with these shorter companions, SF expected to grow shorter. FM is shallow-rooted with lower drought-tolerance, less biomass than some other summer grasses. SF and CP are deep-rooted. Moderate forage potential. Strong regrowth not expected after mowing or grazing – an advantage for some purposes. Inoculate CP seed to optimize N fixation. Caution: FM goes to seed relatively fast. Options: replace FM with Japanese or browntop millet; CP with soybean.
		Sorghum-sudangrass (SX	G	14	0.40	54%	SUMMER GRASS/FORB/LEGUME MIX; EMHASIS: BIOMASS; TALL HEIGHT; N
		Black oil sunflower (SF)	F	2	0.40	8%	SCAVENGE & FIX; FORAGE; BIODRILL; FLOWERS. Tall mix with balance of three functional groups. If call fartility is high expect high biomass dominated by SV
BFF	8	Sunnhemp (SH)	L	10	0.50	38%	functional groups. If soil fertility is high, expect high biomass dominated by SX. This overall seeding rate (fraction of base rate 1.30) is moderate to heavy,
0 D	Mix 08		tals:	26	1.30	100%	suitable for forage or strong cover crop. All species are heat- and drought-
to 6	Expected C:N ratio of mature residue:					tolerant, deep rooted. Good for Niche 4 early- to mid-summer seeding; also good for Niche 3 late-summer seeding – all species at maturity leave coarse	
30 DALF to 60 DBFF	2	Mix name: "Tall Three-way N		ue. mi	a to nigh		overwintering residues. When mixed with these taller companions, SF is expected to grow taller. Both SF and SH produce yellow flowers. Moderate forage quality, note SX prussic acid concern. After grazing or mowing, expect strong SX regrowth, weak SF and SH regrowth. Options: replace SX with pearl millet; SH with vining cowpea.
		Sorghum-sudangrass (SX		10	0.29	19%	DIVERSE SUMMER GRASS/FORB/LEGUME MIX; EMPHASIS: HIGH BIOMASS;
		Pearl millet (PM)	G	6	0.30	11%	FORAGE; MID to TALL HEIGHT; N SCAVENGE & FIX; BIODRILL; FLOWERS. Tall,
				-	0.25	28%	diverse mix with balance of all functional groups. Expect grasses to dominate if soil N is high. This overall seeding rate (fraction of base rate 1.64) is heavy,
		Buckwheat (BW)	F	15			suitable for forage or high-biomass cover. Good fertility needed for biomass. BW
F to 60 DBFF	60	Black oil sunflower (SF)		1	0.20	2%	is short-statured, grows and goes to seed quickly, gives pollinator-friendly
601	Σ	Cowpea (CP)	L	15	0.30	28%	blooms (caution if BW reseeding is a concern). When mixed with these taller companions, SF is expected to grow taller. For tall mix, select vining CP and taller
F to	ner	Sunnhemp (SH)		6	0.30	11%	PM varieties. SX, PM, SF, CP are deep-rooted with subsoiling potential. SF & SH
30 DAL		Seasonal niche: 4 or 3	tals:	53	1.64	100%	give yellow blooms. Most species in mix are heat- and drought-tolerant. Mid to
30		Expected C:N ratio of mature					high forage quality, note SX prussic acid concern. After grazing or mowing, expect strong regrowth from SX and PM, weak regrowth from others. Good for
		Mix name: "High-diversity Fo	rage (	& Biorr	nass Mix"		Niche 4 early- to mid-summer seeding; also good for Niche 3 late-summer seeding if planted early enough for SX, PM, SF, SH to achieve coarse biomass. Inoculate legume seed to optimize N fixation. Options: adjust ratios and/or rates; drop one or more species from mix.
		Sorghum-sudangrass (SX	G	15	0.43	38%	SUMMER GRASS/FORB MIX; EMPHASIS: BIOMASS; FORAGE; TALL HEIGHT; N
3FF	0	Pearl millet (PM)	9	15	0.75	38%	SCAVENGE; BIODRILL. Tall mix with grass emphasis and biomass potential. This overall seeding rate is moderate to heavy (fraction of base rate 1.34), suitable
5 Df	Summer Mix 10	Buckwheat (BW)	F	10	0.17	25%	for strong cover crop or possible forage. No legumes means ample soil N needed
to 4	er N	Seasonal niche: 4 or 3 To	tals:	40	1.34	100%	for good yield. BW is minor component; grows and goes to flower fast, adds diversity, pollinator-friendly blooms (caution if BW reseeding is a concern). SX
ALF	mm	Expected C:N ratio of mature	resid	ue: Hia	ıh		and PM give high biomass potential, N scavenging, subsoiling, good regrowth
30 DALF to 45 DBFF	ns	Mix name: "Grass & Buckwh		-		Mix"	after grazing or mowing. Variety selection can impact feed quality; note also SX prussic acid concern. Good candidate for Niche 3 winterkill on high-fertility soils where SX and PM achieve good biomass. Options: adjust ratios and/or rates.

		Figure	9.12	: Sp	ring-Se	eded C	Cover Crop Mix Examples (Seasonal Niche 5)
of g	Mix			S	eeding I	rate	
Timing of seeding	ID	Species	Group	lb/a c in	Fraction of base	% of mix by	Description & Notes
Tir Se			3	mix	rate	weight	
		Spring Oat (SO)	G	40	0.50	50%	SPRING GRASS/LEGUME MIX; EMPHASIS: BIOMASS; BALANCED FUNCTION; N
		Canadian Spring Pea (S	P) L	40	0.67	50%	SCAVENGE & FIX; FORAGE. Classic cool-season annual mix spring-seeded for cover or forage. Also found in Chapter 2 "Top 20" list. This species combo is well-
щ	01	Seasonal niche: 5	Fotals:	80	1.17	100%	known, but not commonly grown in VA. This mix is formulated for balance of
DBI	/ix 0	Expected C:N ratio of matu	re resic	lue: Lo	v		grass and legume – expect SO to dominate if soil N is high, SP to dominate if soil N is low. This overall seeding rate (total fraction of base rate 1.17) is moderate to
50 to 10 DBLF	Spring Mix	Mix name: "Spring-seeded	Spring	Oat/Sp	ring Pea"		heavy as might be used for a good cover crop or possible grazing. High potential
50 t	Spri						feed quality. Neither species should require vernalization (exposure to cold) to
							trigger flowering/seed set, but cultivars may vary – select accordingly. Inoculate SP seed to optimize N fixation. Options: adjust ratios and/or rates; replace SO
							with any small grain; replace SP with winter pea or woolypod vetch (which is
			6		0.50	61%	Spring mix 02, below). SPRING GRASS/LEGUME MIX; EMPHASIS: BIOMASS; BALANCED FUNCTION; N
		Rye (RY) Austrian Winter Pea (W	G (P) L	55 35	0.50	39%	SCAVENGE & FIX; FORAGE. Similar to/substitute for Spring Mix 01 (Spring
Ŀ,	02		-				Oat/Spring Pea). Classic fall-seeded VA winter annual mix that can be planted in spring. This mix formulated for balance of grass and legume. This overall seeding
0 DB	Mix		Fotals:		1.20	100%	rate (total fraction of base rate 1.20) is moderate to heavy, suitable for strong
50 to 10 DBLF	Spring Mix 02	Expected C:N ratio of matu Mix name: "Spring-Seeded				"	cover crop or possible grazing. Potential feed quality is high. WP expected to
50	Spr	wix nume. Spring-Secucu	vvinter	Nyc/ N	inter i eu		grow more slowly in early spring than spring pea, but cultivars may vary. RY and WP seed in VA may need adequate vernalization (exposure to cold) to trigger
							flowering. Inoculate WP seed to optimize N fixation. Options: adjust ratios
							and/or rates; replace RY with any small grain; replace WP with woolypod vetch.
		Spring Oat (SO)	G	20	0.25	47%	SPRING GRASS/BRASSICA/LEGUME MIX; EMPHASIS: LOW-COST BRASSICA; N SCAVENGING. Similar to/substitute for Spring Mix 01 (Spring Oat/Spring Pea).
		Rapeseed (RS)	В	3	0.50	6%	Half of grass and legume seed in Spring Mix 01 replaced with brassica (RS) to
3LF	03	Canadian Spring Pea (S		20	0.33	47%	reduce total seed quantity and cost. Final mix has high proportion of RS, but still balanced with meaningful rates of SO and SP. Inoculate SP seed to optimize N
40 to 10 DBLF	Spring Mix 03		Fotals:		1.08	100%	fixation. This overall seeding rate (total fraction of base rate 1.08) is moderate as
to 1	ring	Expected C:N ratio of matu					might be used when priority is good cover at low cost. High potential feed
40	Sp	Mix name: "Low-cost Sprin	g Oat-F	lape-Pe	a Mix"		quality. RS is expected to stay vegetative longer than other brassicas when spring-planted (note: RS can be hard to spray-kill as approaches maturity).
							Timing of RS flowering, need for cold to trigger flowering (vernalization), etc.
							may vary by cultivar – select accordingly. Options: replace SO with any small grain; RS with other brassicas; SP with winter pea or woolypod vetch.
		Spring Oat (SO)	G	16	0.20	29%	DIVERSE SPRING LEGUME MIX; EMPHASIS: N-FIXATION; BIOMASS; FLOWERS.
		Rapeseed (RS)	В	1	0.16	2%	Diverse mix with legume emphasis. Includes a full rate of legumes (fraction of
	-	Canadian Spring Pea (S	P)	24	0.40	43%	base rate 1.00) – mostly SP and WV, plus some WP and HV for diversity and functional redundancy. Grass and brassica in mix provide trellis for legumes to
DBLF	ix 04	Austrian Winter Pea (W		5	0.10	9%	climb, additional diversity and biomass, some N-scavenging. This overall seeding
40 to 10 DBLF	Spring Mix 04	Woolypod Vetch (WV)	L	8	0.40	14%	rate (total fraction of base rate 1.36) is moderate to heavy, suitable when priority is good biomass for N-fixation or grazing in short spring growing window.
40 to	brin	Hairy Vetch (HV)		2	0.10	4%	High potential forage quality. Legumes and RS in this mix can also provide
	3,	Seasonal niche: 5	Fotals:	56	1.36	100%	attractive blooms (note: RS can be hard to spray-kill as approaches maturity). RS was chosen as spring-seeded brassica that is slowest to bolt (bolting and bloom
		∟ Expected C:N ratio of matu	re resid	lue: Mi	d		was chosen as spring-seeded brassica that is slowest to bolt (bolting and bloom timing may vary by cultivar). Options: adjust ratios and/or rates; drop one or
		Mix name: "High-diversity					more species.

		Fig	ure 9	.12 (	continu	ied):	Spring-Seeded Cover Crop Mix Examples
Timing of seeding	Mix ID	Description & Notes					
° ⊐			Group	c in mix	of base rate	mix by weight	
		Spring Oat (SO)	G	16	0.20	55%	DIVERSE SPRING FLOWER MIX; EMPHASIS: DIVERSITY; BLOOMS. Diverse mix
		Forage Radish (FR)		1	0.13	4%	formulated specifically for sequence of spring blooms as well as basic cover crop
		Mustard (MU)	В	1	0.13	4%	functions. Majority of mix (fraction of base rate 0.67) consists of PH and three brassicas; all are expected to bolt/bloom relatively fast when spring planted.
Ŀ,	-	Rapeseed (RS)		1	0.16	3%	Modest rate of legumes provides additional blooms and N fixation; modest rate
0 DBLF	Mix	Phacelia (PH)	F	2	0.25	7%	of SO provides biomass and N scavenging. This overall seeding rate (total fraction of base rate 1.07), is moderate as might be used when goal is a
\$	ring	Canadian Spring Pea (S	P)	6	0.10	21%	compromise between (a) giving individual plants enough space to produce
40	Sp	Woolypod Vetch (WV)	Ľ	2	0.10	7%	showy blooms and (b) still achieving enough biomass for core cover crop functions. First species to flower will likely be MU, FR; these seeds may approach
		Seasonal niche: 5	Totals	56	1.07	100%	maturity as wait for other species to bloom. Timing of bolting and blooming may
		Expected C:N ratio of mate Mix name: "High-diversity					vary by cultivar – select accordingly. Forage potential for this mix at this seeding rate is modest. Options: adjust ratios and/or rates; drop one or more species.

		Fig	ure 9	.13:	Perenn	ial Cov	ver Crop Mix Examples (Seasonal Niche 6)
; of ng	5 m Mix		G		eeding I		
Timing of seeding	ID	Species	Group	lb/a c in mix	Fraction of base rate	% of mix by weight	Description & Notes
	T	Sorghum-Sudangrass (S	<mark>X)</mark> G	15	0.43	50%	BIENNIAL LEGUME with LATE SUMMER NURSE CROP. EMPHASIS: N-FIXATION;
		Red Clover (RC)	L	15	1.50	50%	<b>SOIL-BUILDING; BIOMASS; FORAGE; BIODRILL.</b> Example of creative combo of summer annual grass and biennial legume. Typical fit is a high-value cropping
		Seasonal niche: 4 + 6	otals	: 30	1.93	100%	system in which ground will be "fallowed" to a soil-building/N-fixing cover for
70 to 45 DBFF	Perennial Mix 01	Expected C:N ratio of matu Mix name: "Fall-seeded Re				se"	two winters and one summer. Mix is planted in late summer; SX grows fast, gives weed suppression and biomass, then dies at first freeze; RC is shade-tolerant, establishes under SX, then grows thru Winter 1. RC continues to grow thru Summer 1; RC must be mowed or harvested in Summer 1 to keep it vegetative. RC then grows thru Winter 2. RC behaves as biennial and should be relatively easy to terminate ahead of a cash crop in Summer 2. Seeding rate for RC (fraction of base rate 1.50) is heavy, suitable for priority forage or high- performance cover. SX nurse crop seeding rate is moderate (fraction of base rate 0.43). Inoculate RC seed to optimize N fixation. N release following RC may be very high – plan rotation accordingly. RC has good forage potential. Harvesting RC is possible, but will reduce N supply to next crop. Both SX and RC have subsoiling potential. Options: replace SX with other summer grass; for early fall or spring planting, use spring oat nurse; to moderate N fixation/release, replace a portion of RC with orchardgrass.

			Figure	9.13	<mark>3 (cont</mark> i	inued)	: Perennial Cover Crop Mix Examples				
Timing of seeding	Mix ID	Species	Group		eeding I Fraction of base rate	rate % of mix by weight	Description & Notes				
		Spring Oat (SO)		30	0.38	59%	PERENNIAL GRASS/LEGUME with OAT NURSE CROP; FALL SEEDING (statewide)				
		Orchardgrass (OG)	G	8	0.67	16%	or SPRING SEEDING (western VA); EMPHASIS: SOIL BUILDING; BIOMASS;				
		Alfalfa (AF)		8	0.40	16%	FORAGE; BIODRILL; N-FIXATION. Example of traditional perennial forage used as cover crop. Typical fit: breaking rotation of annual cash crops with one to three				
DBLF		Red Clover (RC)	L	5	0.50	10%	summers of sod. In eastern VA, seed this mix in fall. Elsewhere in VA, plant this				
15			Totals:		1.95	100%	mix fall or spring. SO nurse provides weed suppression and shelter for perennials. After fall planting, SO should winterkill; after spring planting, SO				
Fall: 65 to 25 DBFF / Spr.: 50 to 15 DBLF	Perennial Mix 02	Expected C:N ratio of matu Name: "High-quality Mixed				urse"	should be mowed or harvested off to release perennial understory. RC acts lil				
ц		Tall Fescue (TF)	G	16	0.80	80%					
DBI		White Clover (WC)	L	4	0.80	20%	PERENNIAL GRASS/LEGUME MIX; FALL OR SPRING SEEDING; EMPHASIS: LIVING				
Fall: 70 to 20 DBFF / Spr.: 50 to 10 DBLF	Perennial Mix 03	Seasonal niche: 6 Expected C:N ratio of matu Name: "Fescue-Clover Livit				,	<b>MULCH OR MOWING SITUATIONS; LOWER COST; SOIL-BUILDING.</b> Example of perennial ground cover for a walkway, drive lane, or other situation that will be kept mowed or grazed. Both species are mowing-tolerant, widely-adapted, and persistent across VA (with some potential to be invasive). Many cultivars are available – match the seed to the need. For mowed walkways, shorter turf-type TF and common WC may be a good fit. For grazing, forage-type TF and taller ladino WC may be preferred. Plant in fall or early spring; fall is preferred in warmer regions of VA. This overall seeding rate (fraction of base rate 1.60) is heavy, suitable for high-priority cover situation. Crop should be periodically mowed or grazed to keep all species vegetative. Inoculate WC seed to optimize N fixation. Forage potential depends on cultivars and management. Option: for taller mix to cut for hay, replace WC with red clover and/or alfalfa.				
		Wheat (WH)		60	0.50	79%	PERENNIAL GRASS WITH SMALL GRAIN NURSE CROP; FALL SEEDING;				
		Tall Fescue (TF)	G	16	0.80	21%	EMPHASIS: N-SCAVENGING; BIOMASS; LOWER COST. Example of simple				
			Totals:	76	1.30	100%	perennial option to fill one or more years between annual cash crops. This mix is traditionally used to rebuild soil and reduce disease in VA tobacco rotations.				
BFF	( <b>04</b>	Expected C:N ratio of matu					After fall seeding, WH nurse can be harvested for grain or forage next spring or				
Fall: 60 to 5 DBFF	Perennial Mix 04	Name: "Fescue with Whea					summer. This releases understory of TF, which forms permanent sod. Remaining stand of TF should be mowed, hayed, or grazed to keep it vegetative. TF is well-adapted and persistent across VA (with some potential to be invasive). This overall seeding rate is moderate, with light rate of WH nurse (fraction of base rate 0.50) and light to moderate rate of TF (fraction of base rate 0.80), as might be used where priority is both cover and lower cost. Forage potential depends on cultivars and management. If harvested for hay, soil benefits for next crop may be reduced. Options: adjust ratios and/or rates; replace WH with another small grain; add perennial legumes to mix.				

			Figur	e 9.1	4 (cont	inued)	: Perennial Cover Crop Mix Examples
Timing of seeding	Mix ID	Species	Group		eeding I Fraction of base rate		Description & Notes
		Spring Oat (SO)	G	40	0.50	73%	BIENNIAL LEGUME with OAT NURSE CROP; SPRING SEEDING; EMPHASIS:
щ		Yellow Blossom Sweetclover (SC)	L	15	1.50	27%	<b>BIODRILLING, N-FIXATION.</b> Example of simple biennial cover option to fill one to two years between annual cash crops. After spring seeding, SO nurse can be
DBLF	¢ 05	Seasonal niche: 5 + 6	Totals:	otals: 55 2.00			mowed down or harvested for forage or grain in early summer (Summer 1). This releases understory of biennial SC. During Summer 1, SC grows mostly
Spring: 40 to 10	Perennial Mix	Expected C:N ratio of matu Name: "Spring Sweetclove				,	underground with deep taproot, should not flower, should not be mowed. After overwintering, SC growth in Summer 2 is mostly above-ground with high biomass, N fixation, and sweet-smelling blooms. Terminate SC before it produces viable seed. SC should not persist beyond Summer 2. This overall seeding rate is very heavy, with a light rate of SO (fraction of base rate 0.50) and heavy rate of SC (fraction of base rate 1.50). Forage potential relatively low. If harvested for hay, soil benefits for next crop may be reduced. Options: adjust rates; replace SO with another small grain.

# Appendix 1: References & Additional Cover Crop Information Sources

This Technical Note is intended to be used alongside (i.e., it does not fully replace) other resources about cover crops.

All of the documents recommended below are published by USDA, Land Grant Extension systems, or non-profit organizations. All of these documents (along with many others) were carefully reviewed during the creation of this Technical Note. To the maximum extent possible, the planting recommendations in this Technical Note are consistent with these documents. Where they differ, use the Technical Note.

Many cover crop species are traditionally grown as harvested crops for seed and/or for forage. In most instances, cover crop purposes are best met by growing large amounts of biomass rather than by maximizing the quantity and quality of mature seed. Therefore, lean towards forage production recommendations when using Extension documents to help plan cover crops. This approach was used when preparing this Technical Note.

All of documents below are available free-of-charge in pdf format from the internet. Some may also be purchased in book form. Saving copies of these documents in pdf format on your computer gives you the option of quickly searching hundreds of pages for key terms, such as the name of a cover crop species of interest. If you do not have internet access, contact your local NRCS, Soil & Water Conservation District, or Extension office for assistance in printing or ordering a hard copy.

Document Name, Publisher, Date, Length, and Web Link	Comments
Managing Cover Crops Profitably, 3 <sup>rd</sup> Edition USDA (Sustainable Agriculture Research & Education (SARE), 2007, 244 pages. Obtain from: <u>http://www.sare.org/Learning-Center/Books/Managing-Cover-Crops-Profitably-3rd-Edition</u>	Best starting point for background info on cover crops. Detailed chapters on individual species. Does not address some species such as millets, soybean, alfalfa. Use additional documents below to help with those species.
Cover Crops for All Seasons VA Association for Biological Farming (VABF), 2006, 6 pages. Obtain from: http://vabf.files.wordpress.com/2012/03/seasonalcovercrops_sm.pdf	Good short summaries on most cover crop choices, including some not covered in <u>Managing Cover Crops</u> <u>Profitably</u> . Good for all audiences, but especially for direct-market organic vegetable producers.
Agronomy Handbook VA Cooperative Extension, 2000; 131 pages. Obtain from: <u>https://pubs.ext.vt.edu/424/424-100/424-100.html</u>	Traditional production recommendations, but still useful for cover crop planning. First 30 pages contain crop descriptions and Virginia planting and production recommendations for most grain and/or forage crops.
Virginia Cover Crops Fact Sheet Series No. 2: Cover Crop Performance Evaluation in Field and Controlled Studies. VA Cooperative Extension, 2015, 11 pages Obtain from: <u>https://pubs.ext.vt.edu/CSES/CSES-121/CSES-121.html</u>	Focus on fall-seeded covers. Includes brief descriptions of species, including some not addressed in <u>Managing Cover</u> <u>Crops Profitably</u> . Includes selected results (seeding rates, biomass yields, etc.) from recent VA Tech cover crop study.
Growing Small Grains for Forage in Virginia VA Cooperative Extension, 2009, 6 pages. Obtain from: <u>https://pubs.ext.vt.edu/424/424-006/424-006.html</u>	Traditional production recommendations, but still useful for cover crop planning. Focuses on growing winter small grains in VA for forage and biomass production.
Summer Cover Crops (Horticulture Information Leaflet) NC Cooperative Extension; 1999; approx. 12 pages (not in pdf format). Obtain from: <u>http://content.ces.ncsu.edu/summer-cover-crops/</u>	Good overview of summer cover crop choices, including some not addressed in <u>Managing Cover Crops Profitably</u> . Experimental results including rates used and comparisons of biomass yield and success of mechanical termination (mowing, rolling, etc.) for key species.
Warm-Season Annual Grasses for Summer Forage. VA Cooperative Extension, 2009, 8 pages. Obtain from: <u>https://pubs.ext.vt.edu/418/418-004/418-004.html</u>	Traditional production recommendations, but still useful for cover crop planning. Focuses on warm season annual grasses for forage, including some not covered in <u>Managing Cover Crops Profitably</u> like pearl millet and foxtail (German) millet. Also covers livestock toxicity concerns associated with these crops.

# Appendix 2: Understanding & Customizing "Relative to Freeze Date" Information

# Calendar Dates by Physiographic Region: A Closer Look

For the reader's convenience, planting dates relative to freeze were converted to traditional calendar date ranges for each of Virginia's three physiographic regions. How were freeze dates selected for each region in order to come up with these calendar ranges? In reality, there is no single first freeze or last freeze date for an entire region. Therefore, representative weather stations within each region were selected as the basis for assigning first and last freeze dates, as shown in the table below. Compare the representative stations used to your own local conditions. If your location is a climatic outlier for your region, such the higher elevations of western Virginia or the Tidewater area around Virginia Beach, consider using local freeze dates to customize your own seeding calendar, as explained later.

Physiographic	Assigned fro Establishme		Representative NWS	•	ctual dates WS stations
regions	Average first fall frost	Average last spring frost	Observation Stations	50% probability first fall frost	50% probability last spring frost
Mountain & Valley (MV)	October 10	May 1	Abingdon; Covington Filter Plant; Dale Enterprise (Harrisonburg); Timberville (Rockingham County)	October 9 to 11	April 29 to May 2
Piedmont (PM)	October 20	April 20	Bedford; Free Union (Albemarle County); Charlotte Courthouse; Ashland (Hanover County)	October 20 to 22	April 11 to 20
Coastal Plain (CP)	November 1	April 10	Richmond Airport; Mathews; Williamsburg; Emporia	October 31 to November 3	April 8 to 11

## **Customizing Seeding Dates**

The seeding date ranges relative to frost in the establishment specifications tables can be used to customize calendar seeding dates for your location. The first step is to understand the following two terms:

- Average First Freeze: For fall or late summer plantings, seeding dates are listed in relation to the "average first freeze date" in the fall. The average first freeze date is the date upon which there is a 50% probability of having already had at least one temperature reading below 32.5° F. In the establishment specifications tables, days before average first fall freeze is abbreviated "DBFF" and days after average first fall freeze is abbreviated "DAFF".
- Average Last Freeze: For spring or early summer plantings, seeding dates are listed in relation to the "average last freze date" in the spring. The average last freeze date is the date in the spring when there is a 50% probability of not seeing another temperature reading below 32.5° F. Days before average last spring freeze is abbreviated "DBLF" and days after average last spring freeze is abbreviated "DALF".

The following is an example of how to use this information to customize seeding dates for a particular location. The average first fall freeze date at the Burke's Garden National Weather Service (NWS) observation station in the mountains of southwest Virginia is September 27. A planting date range of "30 DBFF to 60 DBFF" for Burke's Garden would correspond to calendar dates between July 27 and August 27.

The following is one strategy for finding average first and last freeze dates for your area from National Weather Service observation stations:

- 1. Go to the following website: <u>http://www.sercc.com/climateinfo/historical/historical\_va.html</u>
- 2. Identify and select one or more appropriate stations. Remember that the most representative station for your location may not be the one that is the shortest distance away. Elevation is one of multiple factors that can

cause substantial differences in temperature patterns across short distances in some parts of VA. Also consider the period of record available – some stations have only old data.

- 3. Scroll down the left-hand menu to find "Spring Freeze Probabilities" and "Fall Freeze Probabilities".
- 4. After selecting one of these two options, you will get a graph. Click on "Tabular Output" under the graph.
- 5. Find the date in the table associated with 50% probability of 32.5° F. This is your average last freeze or first freeze date (depending on whether you are looking at spring or fall dates).

# Appendix 3: Blank Cover Crop Planning Templates & Worksheets

The pages that follow provide blank copies of the cover crop planning templates and worksheets, as described below.

#### 1. <u>Crop Rotation Diagramming & Cover Crop Planning Template.</u>

Use the following page either for printing and then filling out by hand or for on-screen use/modification. This template is not found in the Excel file associated with this manual.

#### 2. VA Cover Crop Fall Seeding Date Chart.

This is derived from the Excel file associated with this manual. The Excel file will auto-fill dates after you enter your average first freeze date in the pink cell. Therefore, always use the Excel version if you can. Use the version provided here for printing and then entering dates by hand. Note that the "date-by-hand" version is also available in the Excel file

#### 3. VA Cover Crop Spring Seeding Date Chart.

This is derived from the Excel file associated with this manual. The Excel file will auto-fill dates after you enter your average first freeze date in the pink cell. Therefore, always use the Excel version if you can. Use the version provided here for printing and then entering dates by hand. Note that the "date-by-hand" version is also available in the Excel file

## 4. VA Fall Cover Crop Mix Seeding Rate Calculator.

This is derived from the Excel file associated with this manual. The Excel file contains both a blank version like this and a version with formulas that will greatly simplify your computations. Therefore, always use the Excel version if you can. Use the version provided here for printing and then entering dates by hand.

## 5. VA Spring Cover Crop Mix Seeding Rate Calculator.

This is derived from the Excel file associated with this manual. The Excel file contains both a blank version like this and a version with formulas that will greatly simplify your computations. Therefore, always use the Excel version if you can. Use the version provided here for printing and then entering dates by hand.

#### Crop Rotation Diagramming & Cover Crop Planning Template (VACCPM, 2<sup>nd</sup> Ed.)

**Purpose**: To help you visualize crop rotation(s), cover crop options, and how to improve both.

**Instructions**: (1) Diagram existing rotation(s), noting crop families or groups, etc. (colored pens can help); (2) ID existing gaps in which to insert cover crops; (3) ID "sticking points" that block insertion of cover crops; (4) adjust rotation(s) to expand gaps or eliminate "sticking points."

			Spr	ring					Sumi	ner					Fa	ıll					Win	iter		
	Μ	ar	Α	pr	М	ay	Ju	In	Ju	I	Αι	ıg	Se	p	0	ct	No	v	D	ec	Ja	in	Fe	b
Notes: (o	obstacle	es to ov	vercom	e, issue	es to re	search,	etc.)																	

		<u>Virginia N</u>																							_					
		Print / "date-by-hana	l" ver	sion	: Ent	ter fr	eeze	: (32	deg	. F.)	date	e in p	oink	cell,	then e	ente	er dat	es to l	left a	ınd ri	ight	in fi	∕e-da	ay ir	ncrer	nent	S			
La	te-Su	mmer- & Fall-Seeded Cover	Days			days			lays			days		45 d	· ·		30 day			days		Avg				lays		30 da		
		Seasonal Niches, Functional			be	fore		bet	ore I		bei	fore	1	bef	bre	-	befor	e	be	fore		free	eze		ат	ter	_	afte	er	
	-	oups, and Species Names	Dates		1	1		1			1	1	<u>i</u>			<u>i</u>												T		
		· ·	-								1		[							<u>.</u>		<u></u>							<u> </u>	
	SS	Sorghum-Sudangrass (SX)	~											SX	┱			_		-										
_	Grass	Pearl Millet (PM)	<i>←</i>											<mark>PM</mark>				_		-						_				
<mark>&amp; 4</mark>		Foxtail Millet (FM)	$\leftarrow$								_		<mark>FM</mark>				_	_				8						arlier OK fo		<u> </u>
с С	Forb	Black Oil Sunflower (SF)	~						86868	86861	<mark>SF</mark>					-						8						ok to specie		
Niche		Buckwheat (BW)	<i>←</i>											<mark>BW</mark>								8						sprin		
z	gume	Forage Soybean (FS)	←						FS									_				8						mme		
	ngə	Cowpea (CP)	←								CP							_		<u> </u>								cale	endar	н. 1917 - С.
	Le	Sunnhemp (SH)	←								SH				<u> </u>							000								
		Spring Oat (SO)		<u> </u>				SO							S	50		_												
		Annual Ryegrass (AR)								AR								AR												
q)	s	Winter Oat (WO)					Not	t for N	Noun	tain	and	Valle	y Reg	gion	wo				WC	No	ot for	Mou	ntair	1 & V	alley	regi	on			
apc	Grass	Barley (BA)								ΒA												ΒA								
she	U	Wheat (WH)											WН												WН					
species names shaded)		Triticale (TR)											TR													TR				
nar		Rye (RY)									RY																	RY		
sies	rb	Forage Radish (FR)				FR											-R													
bed.	/ Forb	Mustard (MU)				MU											мU													
2	ca /	Forage Turnip (FT)				FT											T-													
(Niche	assica	Phacelia (PH)						PH							PH															
ĨŽ,	Br	Rapeseed (RS)	T					RS										RS				00000								
& 2		Canadian Spring Pea (SP)						SP							SP															
н,		Red Clover (RC)							RC						F	RC														
Niche	ame	Crimson Clover (CC)								CC								CC												
ïŻ	-egume	Austrian Winter Pea (WP)										WP								WP										
	-	Woolypod Vetch (WV)		No	t for l	Moun	tain	and	Valle	y Re	gion	WV								WV	No	。 ot for	Mou	ntai	n & V	alley	regi	on		
		Hairy Vetch (HV)								ΗV										ΗV										
	ssı	Tall Fescue (TF)								TF							***				TF									
9	Grass	Orchardgrass (OG)									OG									OG										
Niche 6		Alfalfa (AL)	1							AL								AL					,			u .	KEY			
Nic	Legume	Red Clover (RC)	1							RC								RC										erred	date	s
	Le	White clover (WC)	1							WC	8							wo		-				AXXXX	-00000			sible c		

		Virginia NRCS	Sp	ring	g Cover	Cro	op S	See	din	g Da	ate (	Cha	art (	spr	ing-	& e	early-	sur	nm	er-s	eed	ed	spe	cies	<u>5)</u>				
		Print / "date-by-hand	" ve	rsion	: Enter fr	eeze	2 (32	deg	. F.)	date	e in pi	ink (	cell, t	hen	i ente	r dat	tes to l	eft a	ınd ı	right	in fiv	ve-d	ay ir	ncren	nent	s			
Spri	ng- 8	& Early-Summer-Seeded Cover	Days	75 (	days		days			days			lays		15 da	· .	-	. last			days			lays		45 d		(	50 days
•	-	Seasonal Niches, Functional		-	fore	bei	fore		bei	fore		bef	ore		befo	re	πe	eze	-	ar	ter		ar	ter		aft	ter		after
	-	oups, and Species Names	Dates			<u> </u>	1	I		1								T	<b>.</b>	Τ			<u>.</u>	[]					
		Sorghum-Sudangrass (SX)																			-			SX					$\rightarrow$
	Grass	Pearl Millet (PM)	T		1 1	<u> </u>																		PM					$\rightarrow$
4	Ū	Foxtail Millet (FM)	t		er seeding																			FM					$\rightarrow$
3 &	Ą	Black Oil Sunflower (SF)	1		es OK for e species															SF									$\rightarrow$
Niche	Forb	Buckwheat (BW)	tl -		ee late	ľ															BW								$\rightarrow$
Nic	e	Forage Soybean (FS)	1		mer/fall									ĺ								FS							$\rightarrow$
	Legume	Cowpea (CP)	1		lanting alendar	ľ																		СР					$\rightarrow$
	Le	Sunnhemp (SH)	<u>t</u> L	La	alenuar	┛											İ		t		<u> </u>		-	SH					$\rightarrow$
		Spring Oat (SO)	1	Ī		ĺ		SO								<mark>SO</mark>	Î												
		Rye (RY)						R								R													
	SS	Triticale (TR)	1					Т								Т													
	Grass	Wheat (WH)	1					W								W													
		Barley (BA)						В								B													
		Annual Ryegrass (AR)									AR						AR												
ß	ę	Forage Radish (FR)									FR						FR												
Niche	Γo	Mustard (MU)									MU						MU												
Ni	Brassica / Forb	Forage Turnip (FT)									FT						FT												
	ass.	Phacelia (PH)									PH						PH												
	Br	Rapeseed (RS)									RS						RS												
	0	Canadian Spring Pea (SP)							SP							<mark>SP</mark>													
	Legume	Austrian Winter Pea (WP)							WP						١	<mark>NP</mark>													
	Leg	Woolypod Vetch (WV)									WV						W٧	<u>′</u>											
		Hairy Vetch (HV)									ΗV						HV												
	Grass	Tall Fescue (TF)					TF									٦	ΓF												
9	Ъ	Orchardgrass (OG)	I	Not fo	or C. Plain	regio	on	OG							OG	Not	for Coa	stal	Plair	n regi	on								
	4	Alfalfa (AL)							А							A													
Niche	Legume	Red Clover (RC)							RC							RC										KEY			
	Leg	White Clover (WC)							WC						١	NC									=	pref	erred	date	s
		Yellow Bl. Sweetclover (SC)									SC						SC								=	poss	sible	dates	

	V	/irginia NRCS Fall Cover C		1		1	-		-		-			-			-
	+~ 5.	ımmer- & Fall-Seeded Cover	Α	B	C	D1	E1	F1	D2	E2	F2	D3	E3	F3	D4	E4	F4
			Bas	e Rate (lk		Mix 1:			Mix 2:			Mix 3:			Mix 4:		
Ľ	-	Seasonal Niches, Functional oups, and Species Names	Drill	Bcast + incorp	Chosen base	Fraction of base	Species rate	% of mix by	Fraction of base	Species rate	% of mix by	Fraction of base	Species rate	% of mix by	Fraction of base	Species rate	% of mix by
	Gre	Jups, and Species Marines	rate	rate	rate	rate	(lb/ac)		rate	(lb/ac)	-	rate	(lb/ac)	weight	rate	(lb/ac)	-
	6	Sorghum-Sudangrass (SX)	35	45													
	Grass	Pearl Millet (PM)	20	30													1
4	G	Foxtail Millet (FM)	20	30													
3 8	Forb	Black Oil Sunflower (SF)	5	10													
Niche	ß	Buckwheat (BW)	60	80													
ž	he	Forage Soybean (FS)	60	90													
	Legume	Cowpea (CP)	50	80													
	Le	Sunnhemp (SH)	20	30													
		Spring Oat (SO)	80	110													
		Annual Ryegrass (AR)	15	25													
a)	s	Winter Oat (WO)	80	110													
shaded)	Grass	Barley (BA)	100	140													
shc	0	Wheat (WH)	120	160													
nes		Triticale (TR)	110	145													
names		Rye (RY)	110	145													
sies	ę	Forage Radish (FR)	8	14													
species	/ Forb	Mustard (MU)	8	12													
$\sim$	sica ,	Forage Turnip (FT)	5	10													
(Niche	Brass	Phacelia (PH)	8	12													
Ś	BI	Rapeseed (RS)	6	12													
& 2		Canadian Spring Pea (SP)	60	90													
-	0	Red Clover (RC)	10	12													
Niche	Legume	Crimson Clover (CC)	15	25													
Z	Leg	Austrian Winter Pea (WP)	50	75													
		Woolypod Vetch (WV)	20	30													
		Hairy Vetch (HV)	20	30													
	Grass	Tall Fescue (TF)	20	25													
9	G	Orchardgrass (OG)	12	16													
Niche 6	ne	Alfalfa (AL)	20	25													
Z	Legume	Red Clover (RC)	10	12													
	Ľ	White clover (WC)	5	10													

V	'irgir	nia NRCS Spring Cover Cr	op Mi	x Seed	ing Rat	te Calc	ulator	(spring	- & ear	ly-sum	mer-se	eded s	pecies	) - Print /	/ Hand-ca	lculate v	ersion
			Α	В	С	D1	E1	F1	D2	E2	F2	D3	E3	F3	D4	E4	F4
		Early-Summer-Seeded Cover	Bas	e Rate (lk	o/ac)	Mix 1:			Mix 2:			Mix 3:			Mix 4:		
С	•	easonal Niches, Functional	Drill	Bcast +	Chosen	Fraction	Species	% of mix	Fraction	Species	% of mix	Fraction	Species	% of mix	Fraction	Species	% of mix
	Gro	ups, and Species Names	rate	incorp	base	of base	rate	by	of base	rate	by	of base	rate	by	of base	rate	by
				rate	rate	rate	(lb/ac)	weight	rate	(lb/ac)	weight	rate	(lb/ac)	weight	rate	(lb/ac)	weight
	SS	Sorghum-Sudangrass (SX)	35	45													<b></b>
	Grass	Pearl Millet (PM)	20	30													
<u>&amp; 4</u>		Foxtail Millet (FM)	20	30													<u> </u>
m	Forb	Black Oil Sunflower (SF)	5	10													
Niche	ŭ	Buckwheat (BW)	60	80													
Ż	ne	Forage Soybean (FS)	60	90													
	Legume	Cowpea (CP)	50	80													
	Le	Sunnhemp (SH)	20	30													
		Spring Oat (SO)	80	110													
		Annual Ryegrass (AR)	15	25													
	Grass	Barley (BA)	100	140													
	Grë	Wheat (WH)	120	160													
		Triticale (TR)	110	145													
		Rye (RY)	110	145													
ß	ą	Forage Radish (FR)	8	14													
N iche	/ Forb	Mustard (MU)	8	12													
Ż		Forage Turnip (FT)	5	10													
	Brassica	Phacelia (PH)	8	12													1
	Br	Rapeseed (RS)	6	12													1
		Canadian Spring Pea (SP)	60	90													
	me	Austrian Winter Pea (WP)	50	75													1
	Legume	Woolypod Vetch (WV)	20	30													1
		Hairy Vetch (HV)	20	30													1
	SS	Tall Fescue (TF)	20	25							[						<u>†                                    </u>
	Grass	Orchardgrass (OG)	12	16													<u> </u>
e 6		Alfalfa (AL)	20	25													<u> </u>
Niche	me	Red Clover (RC)	10	12							1						<u>†                                    </u>
Z	Legume	White Clover (WC)	5	10													<u> </u>
		Yellow B. Sweetclover (SC)	10	15													+
					Totals												<u> </u>